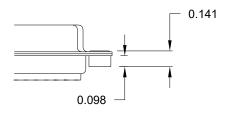


## **TOLERANCE:**

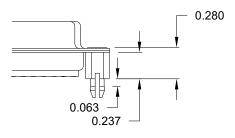
ALL DIMENSIONS ARE ±0.010

## ALL CLINCH-NUTS ARE 4-40 INTERNAL THREADS

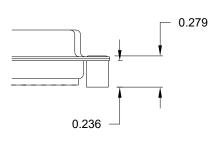
01X ..... 0.098" (SOLDER SIDE)



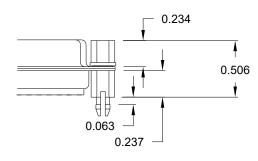
05X ..... 0.237" (SOLDER SIDE)



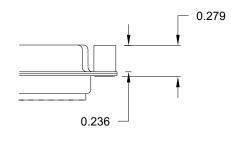
02X ..... 0.236" (SOLDER SIDE)



91X ..... 0.237" (SOLDER SIDE)



03X..... 0.236" (MATING SIDE)



NOTE: 4-40 FEMALE SCREW LOCK IS REMOVABLE

Rohs Compliant



THESE DRAWINGS AND SPECIFICATIONS ARE THE PROPERTY OF NOrComp AND SHALL NOT BE REPRODUCED, COPIED OR USED AS THE BASIS FOR THE MANUFACTURE OR SALE OF APPARATUS WITHOUT WRITTEN PERMISSION.

DRAWN:

J. KADEL

DATE:

07/24/2018

UNITS = INCHES

DO NOT SCALE FROM DRAWING

NorComp

 SCALE:
 SHEET
 OF
 REV

 NTS
 2
 2
 15

 DWG NO.
 1 - 1 > 0 0 ( 1 0 ) ( 1 0 ) ( 1 0 ) ( 1 0 ) ( 1 0 )
 0 ( 1 0 ) ( 1 0 ) ( 1 0 )

171-YYY-10YLYY1