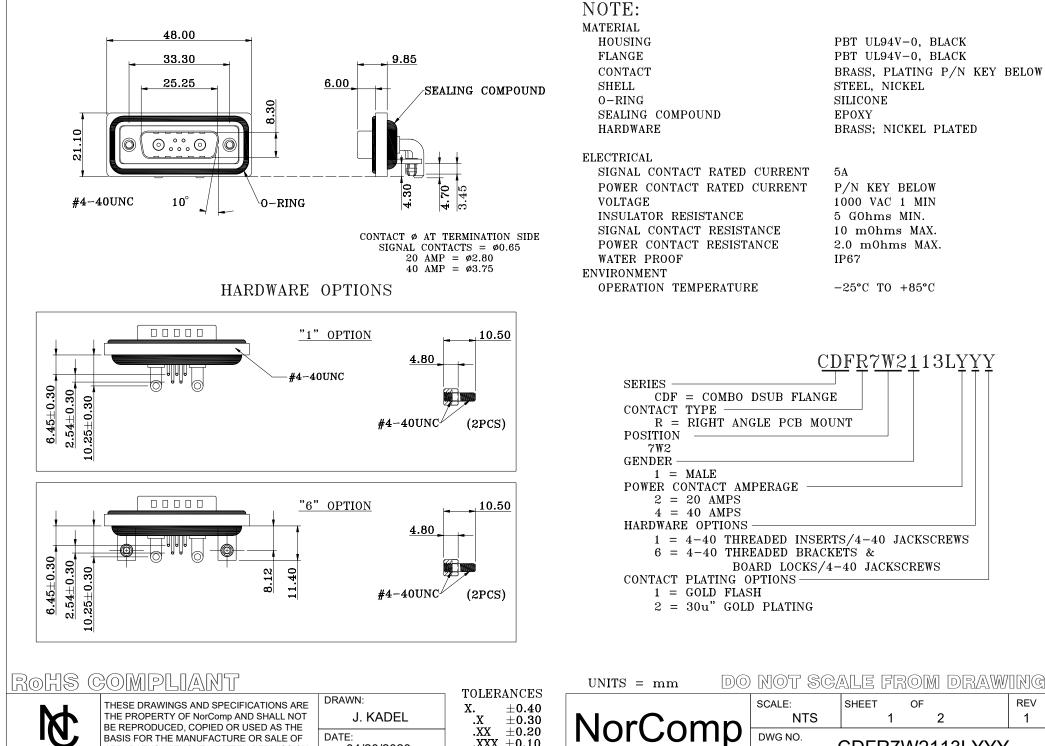
## DESCRIPTION: DSUB IP67 FLANGE // MALE // COMBO // RIGHT ANGLE PIN PCB MOUNT



DATE:

04/20/2020

.XXX ±0.10

BASIS FOR THE MANUFACTURE OR SALE OF

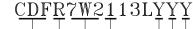
APPARATUS WITHOUT WRITTEN PERMISSION

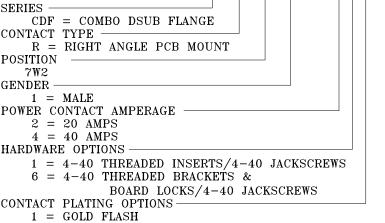
PBT UL94V-0, BLACK PBT UL94V-0. BLACK BRASS, PLATING P/N KEY BELOW STEEL, NICKEL SILICONE EPOXY BRASS; NICKEL PLATED

POWER CONTACT RATED CURRENT

## 5AP/N KEY BELOW 1000 VAC 1 MIN 5 GOhms MIN. 10 m0hms MAX. 2.0 m0hms MAX. IP67

-25°C TO +85°C



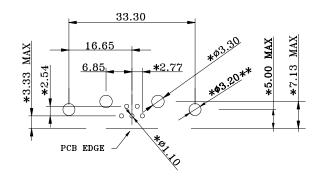


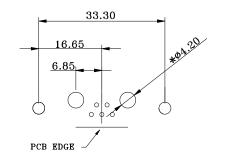
- - SHEET OF REV NTS 1 1 2 DWG NO.
    - CDFR7W2113LYYY

\*\*ø3.20MM HOLES NOT NEEDED FOR "1" HARDWARE OPTION

20 AMP CONFIGURATION







RECOMMENDED PCB LAYOUT \*TYPICAL // HOLE SIZE MAY NOT BE SUITABLE FOR YOUR SPECIFIC APPLICATION

