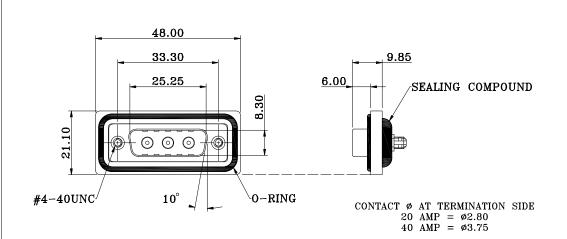
DESCRIPTION: DSUB IP67 FLANGE // MALE // COMBO // VERTICAL PIN PCB MOUNT



NOTE:

MATERIAL

HOUSING FLANGE CONTACT SHELL O-RING SEALING COMPOUND HARDWARE

ELECTRICAL

POWER CONTACT RATED CURRENT VOLTAGE INSULATOR RESISTANCE POWER CONTACT RESISTANCE WATER PROOF ENVIRONMENT OPERATION TEMPERATURE

PBT UL94V-0, BLACK PBT UL94V-0, BLACK BRASS, PLATING P/N KEY BELOW STEEL, NICKEL SILICONE EPOXY BRASS; NICKEL PLATED

P/N KEY BELOW 1000 VAC 1 MIN 5 GOhms MIN. 2.0 m0hms MAX. IP67

-25°C TO +85°C

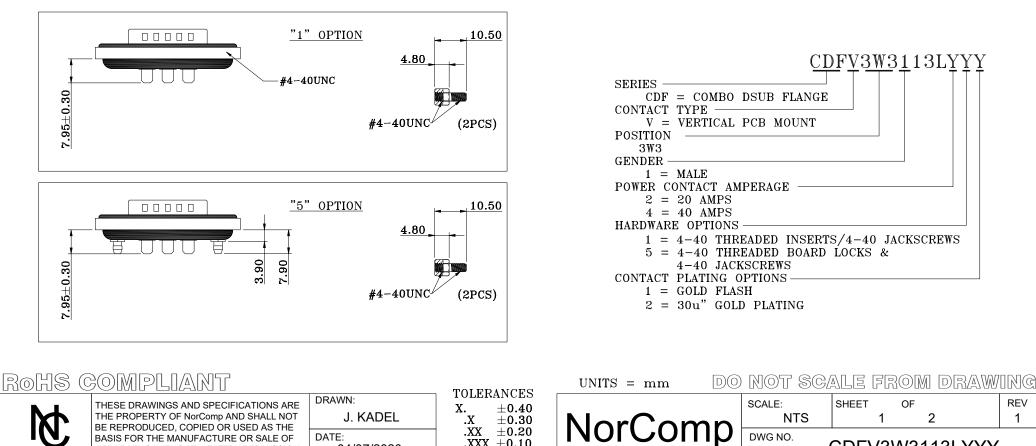
HARDWARE OPTIONS

DATE:

04/07/2020

BASIS FOR THE MANUFACTURE OR SALE OF

APPARATUS WITHOUT WRITTEN PERMISSION



.XXX ±0.10

CDFV3W3113LYYY

DWG NO.

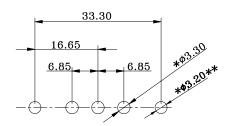
REV

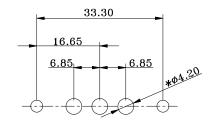
1

**Ø3.20MM HOLES NOT NEEDED FOR "1" HARDWARE OPTION

20 AMP CONFIGURATION







RECOMMENDED PCB LAYOUT *TYPICAL // HOLE SIZE MAY NOT BE SUITABLE FOR YOUR SPECIFIC APPLICATION

