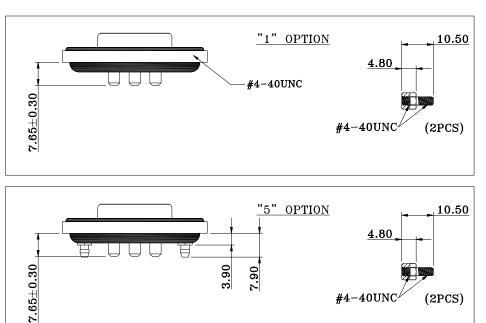
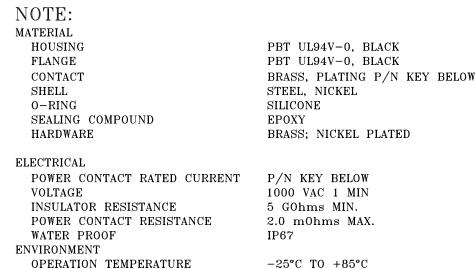
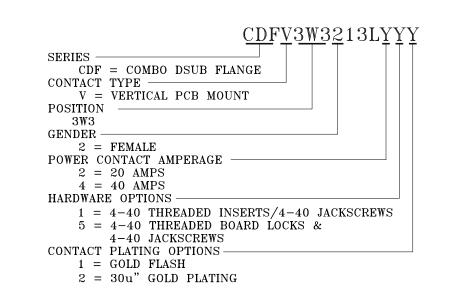


## HARDWARE OPTIONS











THESE DRAWINGS AND SPECIFICATIONS ARE THE PROPERTY OF NorComp AND SHALL NOT BE REPRODUCED, COPIED OR USED AS THE BASIS FOR THE MANUFACTURE OR SALE OF ADDADATUS WITHOUT WHITTEN BERMISSION.

DRAWN:

J. KADEL

DATE:

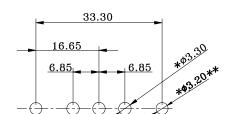
04/07/2020

TOLERANCES

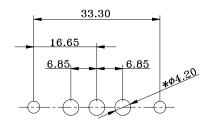
X.  $\pm 0.40$ .X  $\pm 0.30$ .XX  $\pm 0.20$ .XXX  $\pm 0.10$ 

\*\*ø3.20MM HOLES NOT NEEDED FOR "1" HARDWARE OPTION

20 AMP CONFIGURATION



40 AMP CONFIGURATION



RECOMMENDED PCB LAYOUT \*TYPICAL // HOLE SIZE MAY NOT BE SUITABLE FOR YOUR SPECIFIC APPLICATION

ROHS COMPLIANT



DRAWN: J. KADEL DATE: 04/07/2020 **TOLERANCES**  $\begin{array}{ccc} \text{X.} & \pm 0.40 \\ \text{.X.} & \pm 0.30 \\ \text{.XX.} & \pm 0.20 \end{array}$ .XXX  $\pm 0.10$ 

UNITS = mm

NorComp DWG NO.

DO NOT SCALE FROM DRAWING SCALE: SHEET 2 NTS

CDFV3W3213LYYY

REV