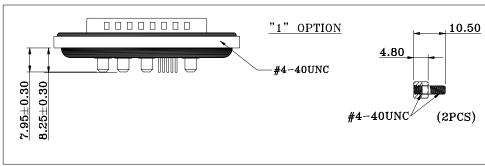
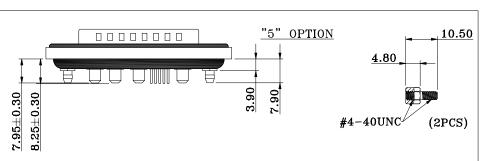


HARDWARE OPTIONS





NOTE:

MATERIAL

HOUSING FLANGE

CONTACT SHELL

O-RING

SEALING COMPOUND

HARDWARE

PBT UL94V-0, BLACK PBT UL94V-0. BLACK

BRASS, PLATING P/N KEY BELOW STEEL, NICKEL

SILICONE **EPOXY**

BRASS; NICKEL PLATED

ELECTRICAL

SIGNAL CONTACT RATED CURRENT POWER CONTACT RATED CURRENT

VOLTAGE

INSULATOR RESISTANCE SIGNAL CONTACT RESISTANCE

POWER CONTACT RESISTANCE WATER PROOF ENVIRONMENT

OPERATION TEMPERATURE

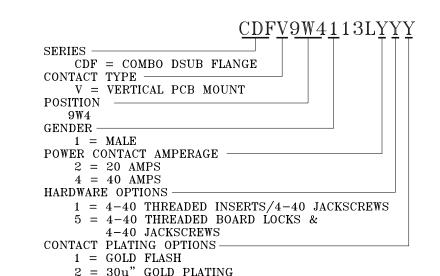
5A

P/N KEY BELOW 1000 VAC 1 MIN

5 GOhms MIN. 10 m0hms MAX. 2.0 m0hms MAX.

IP67

-25°C TO +85°C



RoHS COMPLIANT



DRAWN: J. KADEL DATE:

04/22/2020

TOLERANCES X. ± 0.40 X. ± 0.30 .XX ± 0.20 .XXX ± 0.10 UNITS = mm

DO NOT SCALE FROM DRAWING

NorComp

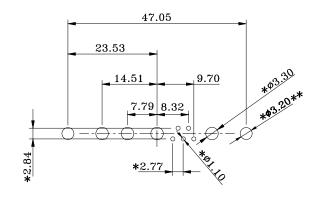
SCALE: SHEET NTS 1 DWG NO.

CDFV9W4113LYYY

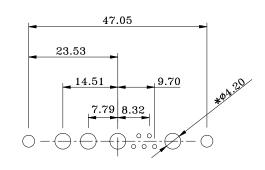
REV

**ø3.20MM HOLES NOT NEEDED FOR "1" HARDWARE OPTION

20 AMP CONFIGURATION



40 AMP CONFIGURATION



RECOMMENDED PCB LAYOUT *TYPICAL // HOLE SIZE MAY NOT BE SUITABLE FOR YOUR SPECIFIC APPLICATION

ROHS COMPLIANT



DRAWN: J. KADEL DATE: 04/22/2020 TOLERANCES $\begin{array}{ccc} \text{X.} & \pm 0.40 \\ \text{.X.} & \pm 0.30 \\ \text{.XX.} & \pm 0.20 \end{array}$.XXX ± 0.10

DO NOT SCALE FROM DRAWING UNITS = mmSCALE: SHEET NorComp 2 NTS DWG NO. CDFV9W4113LYYY

REV