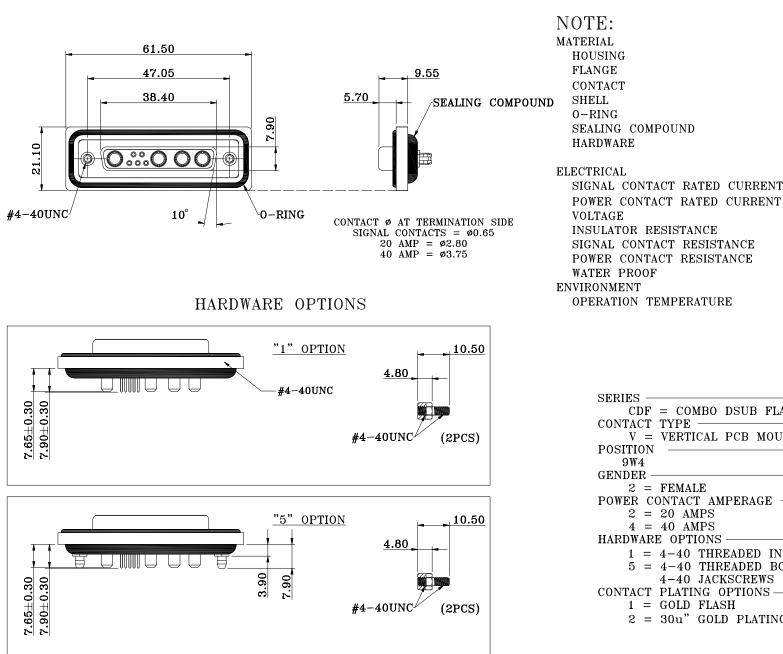
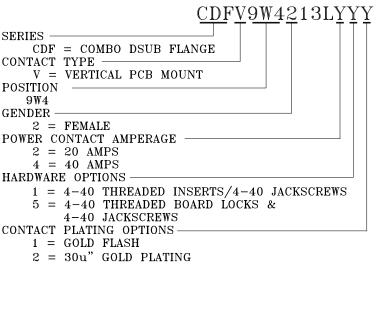
DESCRIPTION: DSUB IP67 FLANGE // FEMALE // COMBO // VERTICAL PIN PCB MOUNT



PBT UL94V-0, BLACK PBT UL94V-0, BLACK BRASS, PLATING P/N KEY BELOW STEEL, NICKEL SILICONE EPOXY BRASS; NICKEL PLATED

5A P/N KEY BELOW 1000 VAC 1 MIN 5 GOhms MIN. 10 mOhms MAX. 2.0 mOhms MAX. IP67

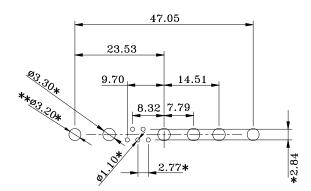
-25°C TO +85°C



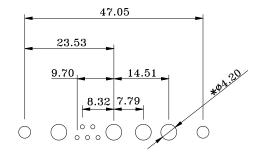
Rohs COMPLIANT DO NOT SCALE FROM DRAWING UNITS = mmTOLERANCES DRAWN: SCALE: SHEET OF REV THESE DRAWINGS AND SPECIFICATIONS ARE X. ± 0.40 J. KADEL NorComp THE PROPERTY OF NorComp AND SHALL NOT NTS 1 .X ± 0.30 1 2 BE REPRODUCED, COPIED OR USED AS THE .XX ±0.20 DWG NO. DATE: BASIS FOR THE MANUFACTURE OR SALE OF .XXX ± 0.10 CDFV9W4213LYYY 04/22/2020 APPARATUS WITHOUT WRITTEN PERMISSION

**Ø3.20MM HOLES NOT NEEDED FOR "1" HARDWARE OPTION

20 AMP CONFIGURATION



40 AMP CONFIGURATION



RECOMMENDED PCB LAYOUT *TYPICAL // HOLE SIZE MAY NOT BE SUITABLE FOR YOUR SPECIFIC APPLICATION

