

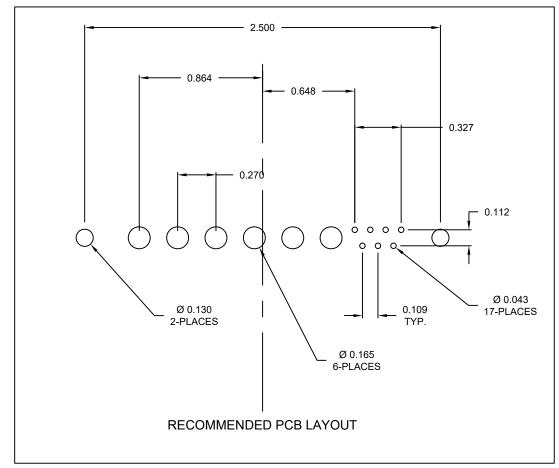
DATE:

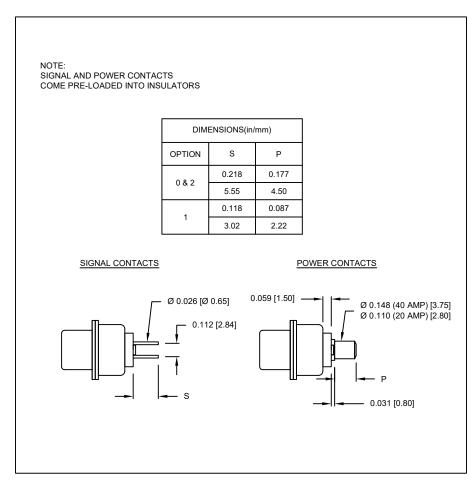
07/19/2013

BASIS FOR THE MANUFACTURE OR SALE OF

APPARATUS WITHOUT WRITTEN PERMISSION.

DWG NO. 681M13W6203LYYY





## RoHS COMPLIANT

M

THESE DRAWINGS AND SPECIFICATIONS ARE THE PROPERTY OF NorComp AND SHALL NOT BE REPRODUCED, COPIED OR USED AS THE BASIS FOR THE MANUFACTURE OR SALE OF APPARATUS WITHOUT WRITTEN PERMISSION.

DRAWN:
M. SIGMON

DATE: 07/19/2013

UNITS = inches [mm]

DO NOT SCALE FROM DRAWING

NorComp

DWG NO.	681M1	3///6	3203LYY	ㄴ ⁄
SCALE: NTS	SHEET 2	OF	3	

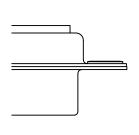
REV

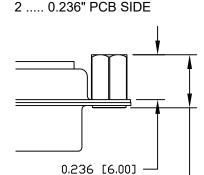
## ALL CLINCH-NUTS ARE 4-40 INTERNAL THREADS

## **TOLERANCE**:

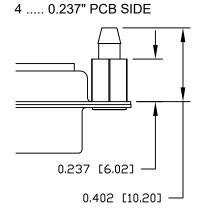
ALL DIMENSIONS ARE ±0.010

0 ..... NO HARDWARE

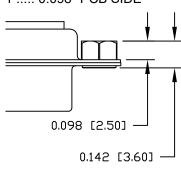


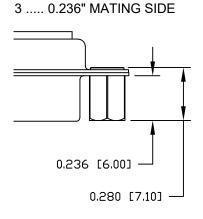


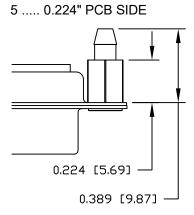
0.280 [7.10]



1 ..... 0.098" PCB SIDE







ROHS COMPLIA



DRAWN: M. SIGMON

DATE: 07/19/2013 UNITS = inches [mm]

DO NOT SCALE FROM DRAWING

**NorComp** 

SCALE: SHEET 3 NTS 3 DWG NO. 681M13W6203LYYY

REV