

# Aluminum Capacitors Little-Lytic™ Electrolytics



QUICK REFERENCE DATA		
DESCRIPTION	VALUE	
Operating temperature	-40 °C to +105 °C	
Tolerance on C <sub>R</sub>	G = +75 %, -10 % and F = +50 %, -10 %	
Ripple current	10 mA to 600 mA max. at 120 Hz, depending upon capacitance and voltage.	
Life validation test 2000 h at +85 °C	After test, capacitance value shall not have changed by more than ± 20 %, the equivalent series resistance in ohms shall not have exceeded 150 % of initial requirement and the leakage current shall not have exceeded the initial requirement.	
DC leakage current	Maximum DC leakage current at +25 °C for all capacitors is 15 μA, except units in case code DD, which is 15.8 μA.	
Shelf test 250 h at +85 °C, with no voltage applied	The capacitance and equivalent series resistance shall meet the initial requirements and the DC leakage current shall not exceed 300 % of the initial requirement.	

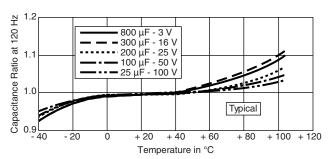
### **FEATURES**

 Proven dependable performance in the industrial and electronic equipment with either transistor or modified electron-tube circuits



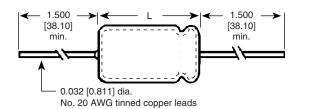
- All terminal connections welded, eliminating possibility of open or intermittent contacts occasionally found in pressure joints of conventional capacitors
- Superior in size, performance characteristics, shelf life, construction and reliability
- Metal-encased with clear plastic outer insulating sleeve
- Excellent circuit performance when used as coupling capacitors
- Minimum drain and long battery life when used in battery bypass applications
- Better performance under life test than most miniature aluminum electrolytic capacitors
- Axial lead
- Material categorization: for definitions of compliance please see <a href="https://www.vishay.com/doc?99912"><u>www.vishay.com/doc?99912</u></a>

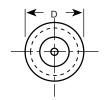
#### **CAPACITANCE VS. TEMPERATURE**



DIMENSIONS in millimeters			
CASE CODE	D	L	
BA	6.3 ± 0.7	13.0 ± 1.4	
BB	6.3 ± 0.7	17.5 ± 1.7	
СВ	8.0 ± 0.6	17.5 ± 1.7	
CC	8.0 ± 0.6	20.5 ± 1.8	
DB	$9.5 \pm 0.7$	17.5 ± 1.7	
DC	9.5 ± 0.7	20.5 ± 1.8	
DD	9.5 ± 0.7	24.0 ± 1.5	
DF	9.5 ± 0.7	32.0 ± 1.5	
DH	9.5 ± 0.7	38.0 ± 1.8	

### **DIMENSIONS AND AVAILABLE FORMS**





### **ORDERING EXAMPLE**

Order by distribution part no. Example: TE1055

#### Note

• For lead (Pb)-free / RoHS compliant products add the suffix "-E3" to the shortened Distribution part. no.

Example: TE1055-E3

CAPACITANCE (μF)	CASE CODE	DISTRIBUTOR PART NUMBER	DESCRIPTOR PART NUMBER
u /	3	WV <sub>DC</sub>	
1.0	-	See 50 WV <sub>DC</sub> listing	-
2.0	-	See 50 WV <sub>DC</sub> listing	-
3.0	-	See 50 WV <sub>DC</sub> listing	-
4.0	-	See 50 WV <sub>DC</sub> listing	-
5.0	-	See 25 WV <sub>DC</sub> listing	-
6.0	-	See 25 WV <sub>DC</sub> listing	-
8.0	-	See 25 WV <sub>DC</sub> listing	-
10.0	-	See 16 WV <sub>DC</sub> listing	-
15.0	-	See 12 WV <sub>DC</sub> listing	-
20.0	-	See 6 WV <sub>DC</sub> listing	-
25.0	BA	TE1055	30D256G003BA2A
50.0	-	See 6 WV <sub>DC</sub> listing	-
75.0	-	See 6 WV <sub>DC</sub> listing	-
100.0	СВ	TE1059.5	30D107G003CB2A
200.0	CC	TE1064	30D207G003CC2A
300.0	DC	TE1066	30D307G003DC2A
500.0	DF	TE1068	30D507G003DF2A
	6	WV <sub>DC</sub>	
1.0	-	See 50 WV <sub>DC</sub> listing	-
2.0	-	See 50 WV <sub>DC</sub> listing	-
3.0	-	See 50 WV <sub>DC</sub> listing	-
4.0	-	See 50 WV <sub>DC</sub> listing	-
5.0	-	See 25 WV <sub>DC</sub> listing	-
6.0	-	See 25 WV <sub>DC</sub> listing	-
8.0	-	See 25 WV <sub>DC</sub> listing	-
10.0	-	See 16 WV <sub>DC</sub> listing	-
15.0	-	See 12 WV <sub>DC</sub> listing	-
20.0	ВА	TE1090	30D206G006BA2A
25.0	-	See 16 WV <sub>DC</sub> listing	-
35.0	ВВ	TE1093	30D356G006BB2A
50.0	ВВ	TE1100	30D506G006BB2A
75.0	СВ	TE1101.5	30D756G006CB2A
100.0	-	See 12 WV <sub>DC</sub> listing	-
200.0	DC	TE1104	30D207G006DC2A
250.0	DD	TE1105	30D257G006DD2A
300.0	DD	TE1106	30D307G006DD2A
400.0	DF	TE1107	30D407G006DF2A
500.0	DH	TE1107.5	30D507G006DH2A
600.0	DH	TE1108.5	30D607G006DH2A



# Vishay Sprague

CAPACITANCE	CASE CODE	DISTRIBUTOR PART NUMBER	DESCRIPTOR
(μF)	11	2 WV <sub>DC</sub>	PART NUMBER
1.0	_	See 50 WV <sub>DC</sub> listing	_
2.0		See 50 WV <sub>DC</sub> listing	
3.0		See 50 WV <sub>DC</sub> listing	
4.0	<u>-</u>	See 50 WV <sub>DC</sub> listing	
5.0	-	See 25 WV <sub>DC</sub> listing	
6.0	<u>-</u>	See 25 WV <sub>DC</sub> listing	
8.0	<u>-</u>		-
		See 25 WV <sub>DC</sub> listing	-
10.0	- DA	See 16 WV <sub>DC</sub> listing	-
15.0	BA	TE1129	30D156G012BA2A
20.0	-	See 16 WV <sub>DC</sub> listing	-
25.0	-	See 16 WV <sub>DC</sub> listing	-
50.0	-	See 16 WV <sub>DC</sub> listing	-
60.0	СВ	TE1133.5	30D606G012CB2A
75.0	-	See 16 WV <sub>DC</sub> listing	-
100.0	CC	TE1135	30D107G012CC2
150.0	-	See 16 WV <sub>DC</sub> listing	_
200.0	-	See 16 WV <sub>DC</sub> listing	_
250.0	-	See 16 WV <sub>DC</sub> listing	_
290.0	DF	TE1139	30D297G012DF2/
	10	S WV <sub>DC</sub>	
1.0	-	See 50 WV <sub>DC</sub> listing	-
2.0	-	See 50 WV <sub>DC</sub> listing	-
3.0	-	See 50 WV <sub>DC</sub> listing	1
4.0	-	See 50 WV <sub>DC</sub> listing	-
5.0	-	See 25 WV <sub>DC</sub> listing	-
6.0	-	See 25 WV <sub>DC</sub> listing	-
8.0	-	See 25 WV <sub>DC</sub> listing	-
10.0	BA	TE1155	30D106G016BA2/
15.0	-	See 25 WV <sub>DC</sub> listing	-
20.0	BB	TE1157	30D206G016BB2
25.0	BB	TE1157.1	30D256G016BB2/
30.0	-	See 25 WV <sub>DC</sub> listing	-
35.0	-	See 25 WV <sub>DC</sub> listing	-
50.0	СВ	TE1160	30D506G016CB2/
75.0	CC	TE1161	30D756G016CC2
100.0	DC	TE1162	30D107G016DC2/
150.0	DD	TE1163	30D157G016DD2
200.0	DF	TE1164	30D207G016DF2A
250.0	DF	TE1164.5	30D257G016DF2A
300.0	DH	TE1165.5	30D307G016DH2A
350.0	DH	TE1166	30D357G016DH2A



# Vishay Sprague

CAPACITANCE	CASE CODE	DISTRIBUTOR	DESCRIPTOR
(μ <b>F</b> )	CASE CODE	PART NUMBER	PART NUMBER
	25	WV <sub>DC</sub>	
1.0	-	See 50 WV <sub>DC</sub> listing	1
2.0	-	See 50 WV <sub>DC</sub> listing	-
3.0	-	See 50 WV <sub>DC</sub> listing	-
4.0	-	See 50 WV <sub>DC</sub> listing	-
5.0	BA	TE1202	30D505G025BA2A
6.0	BA	TE1203	30D605G025BA2A
8.0	BA	TE1203.5	30D805G025BA2A
10.0	BB	TE1204	30D106G025BB2A
15.0	BB	TE1205	30D156G025BB2A
20.0	СВ	TE1206	30D206G025CB2A
25.0	СВ	TE1207	30D256G025CB2A
30.0	СВ	TE1207.5	30D306G025CB2A
35.0	СВ	TE1208	30D356G025CB2A
50.0	CC	TE1209	30D506G025CC2A
75.0	DC	TE1210	30D756G025DC2A
100.0	DD	TE1211	30D107G025DD2A
150.0	DF	TE1212	30D157G025DF2A
200.0	DH	TE1213	30D207G025DH2A
200.0		WV <sub>DC</sub>	00220. 00202
1.0	BA	TE1300	30D105G050BA2A
2.0	BA	TE1301	30D205G050BA2A
3.0	BA	TE1302	30D305G050BA2A
4.0	BA	TE1302.1	30D405G050BA2A
5.0	BB	TE1303	30D505G050BB2A
6.0	BB	TE1303.1	30D605G050BB2A
8.0	BB	TE1303.3	30D805G050BB2A
10.0	CB	TE1304	30D106G050CB2A
15.0	CB	TE1304.2	30D156G050CB2A
20.0	CC	TE1305	30D206G050CC2A
25.0	CC	TE1305.5	30D256G050CC2A
35.0	DC	TE1306	30D356G050DC2A
50.0	DD	TE1300	30D506G050DD2A
75.0	DF	TE1308	30D756G050DF2A
100.0	DH	TE1309	30D107G050DH2A
100.0		) WV <sub>DC</sub>	300107 003001127
1.0	BA	TE1400	30D105F100BA2A
2.0	BB	TE1401	30D205F100BB2A
3.0	CB	TE1401	30D305F100CB2A
4.0	CB	TE1402	30D405F100CB2A
5.0	CC	TE1403	30D505F100CC2A
10.0	DC	TE1404	30D106F100DC2A
15.0	DD	TE1408	30D156F100DD2A
20.0	DF	TE1408	30D136F100DD2F 30D206F100DF2A
25.0	DH	TE1410	30D206F100DF2A
30.0	DH DH	TE1410	30D306F100DH2A
50.0		) WV <sub>DC</sub>	300300110000128
1.0	BA	TE1500	30D105F150BA2A
2.0	BB	TE1500	30D105F150BA2A
3.0	СВ	TE1501	30D205F150BB2A
4.0	CC	TE1503	30D405F150CC2A
5.0	CC	TE1504	30D505F150CC2A
8.0	DC	TE1506	30D805F150DC2A
10.0	DD	TE1507	30D106F150DD2A
15.0	DF DU	TE1508.1	30D156F150DF2A
20.0	DH	TE1509	30D206F150DH2A

Statements about product lifetime are based on calculations and internal testing. They should only be interpreted as estimations. Also due to external factors, the lifetime in the field application may deviate from the calculated lifetime. In general, nothing stated herein shall be construed as a guarantee of durability.



## **Legal Disclaimer Notice**

Vishay

## **Disclaimer**

ALL PRODUCT, PRODUCT SPECIFICATIONS AND DATA ARE SUBJECT TO CHANGE WITHOUT NOTICE TO IMPROVE RELIABILITY, FUNCTION OR DESIGN OR OTHERWISE.

Vishay Intertechnology, Inc., its affiliates, agents, and employees, and all persons acting on its or their behalf (collectively, "Vishay"), disclaim any and all liability for any errors, inaccuracies or incompleteness contained in any datasheet or in any other disclosure relating to any product.

Vishay makes no warranty, representation or guarantee regarding the suitability of the products for any particular purpose or the continuing production of any product. To the maximum extent permitted by applicable law, Vishay disclaims (i) any and all liability arising out of the application or use of any product, (ii) any and all liability, including without limitation special, consequential or incidental damages, and (iii) any and all implied warranties, including warranties of fitness for particular purpose, non-infringement and merchantability.

Statements regarding the suitability of products for certain types of applications are based on Vishay's knowledge of typical requirements that are often placed on Vishay products in generic applications. Such statements are not binding statements about the suitability of products for a particular application. It is the customer's responsibility to validate that a particular product with the properties described in the product specification is suitable for use in a particular application. Parameters provided in datasheets and / or specifications may vary in different applications and performance may vary over time. All operating parameters, including typical parameters, must be validated for each customer application by the customer's technical experts. Product specifications do not expand or otherwise modify Vishay's terms and conditions of purchase, including but not limited to the warranty expressed therein.

Hyperlinks included in this datasheet may direct users to third-party websites. These links are provided as a convenience and for informational purposes only. Inclusion of these hyperlinks does not constitute an endorsement or an approval by Vishay of any of the products, services or opinions of the corporation, organization or individual associated with the third-party website. Vishay disclaims any and all liability and bears no responsibility for the accuracy, legality or content of the third-party website or for that of subsequent links.

Except as expressly indicated in writing, Vishay products are not designed for use in medical, life-saving, or life-sustaining applications or for any other application in which the failure of the Vishay product could result in personal injury or death. Customers using or selling Vishay products not expressly indicated for use in such applications do so at their own risk. Please contact authorized Vishay personnel to obtain written terms and conditions regarding products designed for such applications.

No license, express or implied, by estoppel or otherwise, to any intellectual property rights is granted by this document or by any conduct of Vishay. Product names and markings noted herein may be trademarks of their respective owners.