

Termination Insensitive Mixer, 1 - 500 MHz

Rev. V3

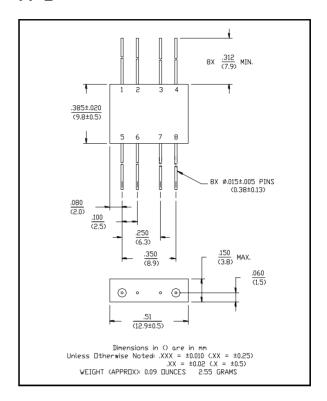
Features

- Third Order Intermodulation Ratio is Insensitive to Port Mismatches
- Conversion Loss: 6dB Typical Midband
- DC Coupled IF Port
- High Level Phase Detector
- Impedance: 50 Ohms Nominal
- Maximum Input Power: 350 mW Max @ 25°C, Derated to 85°C @ 3.2 mW/°C
- LO Power: +24 dBm Max.
- IF Port Current: 50 mA Max.
- MIL-STD-883 Screening Available

Description

The unique design of the termination insensitive mixer (TIM) enables it to apply high reverse voltage to diodes during their "off" phase, in the LO cycle. This allows for higher power level performance with minimum distortion. In addition the TIM has internal loads that provide a good match and also absorb mixer generated LO frequency terms. Combined, these features give the mixer its insensitivity to external mismatches, plus superior VSWR.

FP-2



Pin Configuration

Pin No.	Function	Pin No.	Function
1	GND	5	LO
2	GND	6	GND
3	GND	7	GND
4	IF	8	RF



Termination Insensitive Mixer, 1 - 500 MHz

Rev. V3

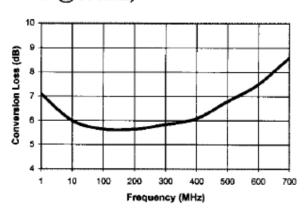
Electrical Specifications¹: T_A = -55°C to +85°C

Parameter	Test Conditions	Frequency	Units	Min	Тур	Max
Frequency Range	RF, LO Ports IF Port	1 - 500 DC - 500	MHz MHz	_	_	_
Conversion Loss		5 - 300 MHz 1 - 500 MHz	dB dB	_	_	7 8
Isolation	LO to RF	1 - 500 MHz	dB	25	_	_
	LO to IF	1 - 500 MHz	dB	30	_	_
	RF to IF	1 - 300 MHz 300 - 500 MHz	dB dB	20 17	_	_
DC Polarity	Positive	_	_	_	_	_
DC Offset	_	_	mV	_	≤5	_
RF Input	1 dB Compression 1 dB Desensitization		dBm dBm	_	+10 +7	_
SSB Noise Figure	Within 1 dB of Conversion Loss Max	_	_	_	_	_
Typical Two-Tone IM Ratio	with a –10 dBm input, each tone 60 MHz IF	100 MHz 500 MHz	dB dB	_	50 55	_
3rd Order Intermodulation Ratio Degradation	@ IF VSWR 3:1	_	dB	_	3	_

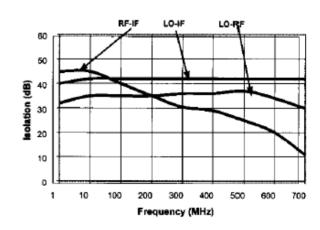
^{1.} All specifications apply when operated at +13 dBm available LO power with 50 Ohm source and load impedance. This product contains elements protected by United States Patent Number 4,224,572.

Typical Performance Curves

Conversion Loss (LO @ +13 dBm, IF @ 50 MHz)



Isolation



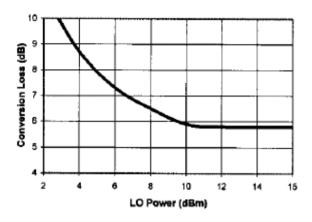


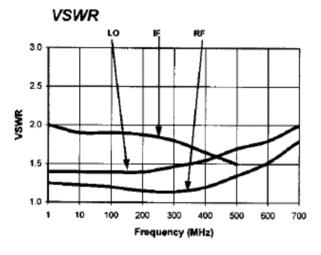
Termination Insensitive Mixer, 1 - 500 MHz

Rev. V3

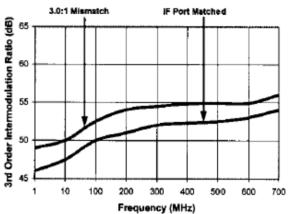
Typical Performance Curves

Conversion Loss vs. LO Power (RF @ 300 MHz, IF @ 50 MHz)

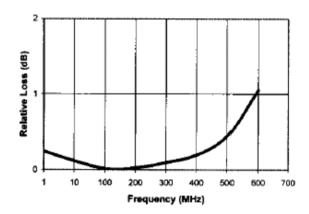




3rd Order IM Ratio (LO @ +13 dBm, RF @ -10 dBm)



IF Port Response



Ordering Information

Part Number	Package
MD-161 PIN	FP-2

MD-161



Termination Insensitive Mixer, 1 - 500 MHz

Rev. V3

M/A-COM Technology Solutions Inc. All rights reserved.

Information in this document is provided in connection with M/A-COM Technology Solutions Inc ("MACOM") products. These materials are provided by MACOM as a service to its customers and may be used for informational purposes only. Except as provided in MACOM's Terms and Conditions of Sale for such products or in any separate agreement related to this document, MACOM assumes no liability whatsoever. MACOM assumes no responsibility for errors or omissions in these materials. MACOM may make changes to specifications and product descriptions at any time, without notice. MACOM makes no commitment to update the information and shall have no responsibility whatsoever for conflicts or incompatibilities arising from future changes to its specifications and product descriptions. No license, express or implied, by estoppels or otherwise, to any intellectual property rights is granted by this document.

THESE MATERIALS ARE PROVIDED "AS IS" WITHOUT WARRANTY OF ANY KIND, EITHER EXPRESS OR IMPLIED, RELATING TO SALE AND/OR USE OF MACOM PRODUCTS INCLUDING LIABILITY OR WARRANTIES RELATING TO FITNESS FOR A PARTICULAR PURPOSE, CONSEQUENTIAL OR INCIDENTAL DAMAGES, MERCHANTABILITY, OR INFRINGEMENT OF ANY PATENT, COPYRIGHT OR OTHER INTELLECTUAL PROPERTY RIGHT. MACOM FURTHER DOES NOT WARRANT THE ACCURACY OR COMPLETENESS OF THE INFORMATION, TEXT, GRAPHICS OR OTHER ITEMS CONTAINED WITHIN THESE MATERIALS. MACOM SHALL NOT BE LIABLE FOR ANY SPECIAL, INDIRECT, INCIDENTAL, OR CONSEQUENTIAL DAMAGES, INCLUDING WITHOUT LIMITATION, LOST REVENUES OR LOST PROFITS, WHICH MAY RESULT FROM THE USE OF THESE MATERIALS.

MACOM products are not intended for use in medical, lifesaving or life sustaining applications. MACOM customers using or selling MACOM products for use in such applications do so at their own risk and agree to fully indemnify MACOM for any damages resulting from such improper use or sale.