

6A, 50V - 600V High Efficient Rectifier

FEATURES

- AEC-Q101 qualified available
- · Glass passivated chip junction
- High current capability, Low V_F
- High reliability
- High surge current capability
- Low power loss
- RoHS Compliant
- Halogen-free according to IEC 61249-2-21

APPLICATIONS

- DC to DC converter
- Switching mode converters and inverters
- Freewheeling application

MECHANICAL DATA

- Case: R-6
- Molding compound meets UL 94V-0 flammability rating
- Terminal: Pure tin plated leads, solderable per J-STD-002
- Meet JESD 201 class 2 whisker test
- Polarity: Indicated by cathode band
- Weight: 1.65g (approximately)

KEY PARAMETERS				
PARAMETER	VALUE	UNIT		
I _F	6	Α		
V_{RRM}	50 - 600	V		
I _{FSM}	150 A			
T _{J MAX}	150 °C			
Package	R-6			
Configuration	Single die			











ABSOLUTE MAXIMUM RATINGS (T _A = 25°C unless otherwise noted)								
PARAMETER	SYMBOL	HER 601G	HER 602G	HER 603G	HER 604G	HER 605G	HER 606G	UNIT
Marking code on the device		HER 601G	HER 602G	HER 603G	HER 604G	HER 605G	HER 606G	
Repetitive peak reverse voltage	V_{RRM}	50	100	200	300	400	600	V
Reverse voltage, total rms value	$V_{R(RMS)}$	35	70	140	210	280	420	V
Forward current	I _F	6				Α		
Surge peak forward current, 8.3ms single half sine wave superimposed on rated load	I _{FSM}	150				А		
Junction temperature	T_J	-55 to +150			°C			
Storage temperature	T _{STG}	-55 to +150			°C			



THERMAL PERFORMANCE					
PARAMETER	SYMBOL	TYP	UNIT		
Junction-to-ambient thermal resistance	R _{OJA}	37	°C/W		

PARAMETER		CONDITIONS	SYMBOL	TYP	MAX	UNIT
Forward voltage ⁽¹⁾	HER601G HER602G HER603G HER604G	I _F = 6A, T _J = 25°C	V _F	-	1.0	V
	HER605G			-	1.3	V
	HER606G			-	1.7	V
Reverse current @ rated V _R ⁽²⁾		T _J = 25°C		-	10	μA
		T _J = 125°C	- I _R	-	200	μΑ
Junction capacitance	HER601G HER602G HER603G HER604G HER605G	1MHz, V _R = 4.0V	CJ	80	-	pF
	HER606G			65		pF
Reverse recovery time	HER601G HER602G HER603G HER604G HER605G	$I_F = 0.5A$, $I_R = 1.0A$ $I_{rr} = 0.25A$	t _{rr}	-	50	ns
	HER606G	1		-	75	ns

Notes:

- 1. Pulse test with PW = 0.3ms
- 2. Pulse test with PW = 30ms

ORDERING INFORMATION					
ORDERING CODE(1)(2)	PACKAGE	PACKING			
HER6xG	R-6	1,000 / Tape & Reel			
HER6xG A0G	R-6	700 / Ammo box			
HER6xGH	R-6	1,000 / Tape & Reel			
HER6xGHA0G	R-6	700 / Ammo box			

Notes:

- 1. "x" defines voltage from 50V (HER601G) to 600V (HER606G)
- 2. "H" means AEC-Q101 qualified



CHARACTERISTICS CURVES

 $(T_A = 25^{\circ}C \text{ unless otherwise noted})$

Fig.1 Forward Current Derating Curve

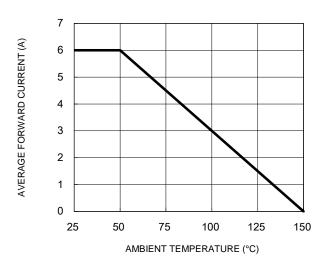


Fig.3 Typical Reverse Characteristics

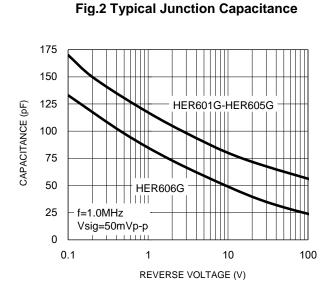
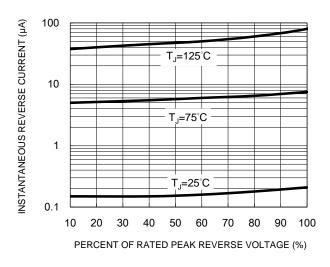


Fig.4 Typical Forward Characteristics



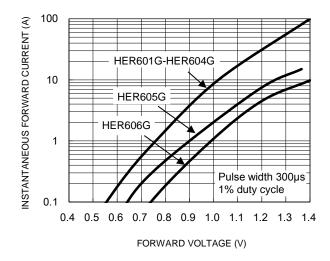
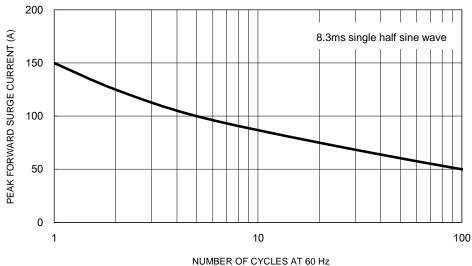


Fig.5 Maximum Non-Repetitive Forward Surge Current



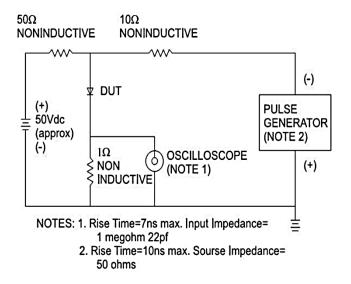
MBER OF CYCLES AT 60 HZ

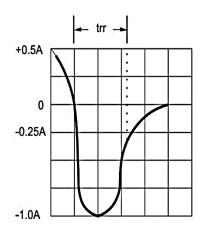


CHARACTERISTICS CURVES

 $(T_A = 25^{\circ}C \text{ unless otherwise noted})$

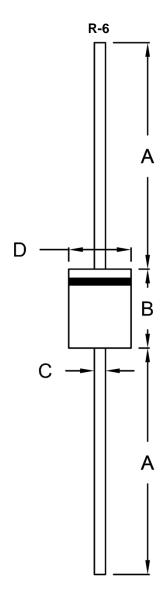
Fig.6 Reverse Recovery Time Characteristic and Test Circuit Diagram







PACKAGE OUTLINE DIMENSIONS



DIM.	Unit (mm)		Unit (inch)		
Dilvi.	Min.	Max.	Min.	Max.	
А	25.40	-	1.000	-	
В	8.60	9.10	0.339	0.358	
С	1.20	1.30	0.047	0.051	
D	6.80	7.20	0.268	0.283	

MARKING DIAGRAM



P/N = Marking Code G = Green Compound

YWW = Date Code F = Factory Code



Taiwan Semiconductor

Notice

Specifications of the products displayed herein are subject to change without notice. TSC or anyone on its behalf assumes no responsibility or liability for any errors or inaccuracies.

Purchasers are solely responsible for the choice, selection, and use of TSC products and TSC assumes no liability for application assistance or the design of Purchasers' products.

Information contained herein is intended to provide a product description only. No license, express or implied, to any intellectual property rights is granted by this document. Except as provided in TSC's terms and conditions of sale for such products, TSC assumes no liability whatsoever, and disclaims any express or implied warranty, relating to sale and/or use of TSC products including liability or warranties relating to fitness for a particular purpose, merchantability, or infringement of any patent, copyright, or other intellectual property right.

The products shown herein are not designed for use in medical, life-saving, or life-sustaining applications. Customers using or selling these products for use in such applications do so at their own risk and agree to fully indemnify TSC for any damages resulting from such improper use or sale.