

8A, 50V - 1000V High Efficient Rectifier

FEATURES

- AEC-Q101 qualified available
- · Glass passivated chip junction
- High efficiency, Low V_F
- High current capability
- High reliability
- · High surge current capability
- RoHS Compliant
- Halogen-free according to IEC 61249-2-21

APPLICATIONS

- DC to DC converter
- Switching mode converters and inverters
- Freewheeling application

MECHANICAL DATA

• Case: TO-220AC

• Molding compound meets UL 94V-0 flammability rating

• Terminal: Matte tin plated leads, solderable per J-STD-002

Mounting torque: 0.56 N·m maximum
Meet JESD 201 class 2 whisker test

Polarity: As marked

Weight: 1.80g (approximately)

KEY PARAMETERS				
PARAMETER	VALUE	UNIT		
I _F	8	Α		
V_{RRM}	50 - 1000	V		
I _{FSM}	150	Α		
T _{J MAX}	150	°C		
Package	TO-220AC			
Configuration	Single die			













ABSOLUTE MAXIMUM RATINGS (T _A = 25°C unless otherwise noted)										
PARAMETER	SYMBOL	HERA								
		801G	802G	803G	804G	805G	806G	807G	808G	UNIT
Marking code on the device		HERA 801G	HERA 802G	HERA 803G	HERA 804G	HERA 805G	HERA 806G	HERA 807G	HERA 808G	
Repetitive peak reverse voltage	V_{RRM}	50	100	200	300	400	600	800	1000	V
Reverse voltage, total rms value	$V_{R(RMS)}$	35	70	140	210	280	420	560	700	V
Forward current	I_F	8				Α				
Surge peak forward current 8.3ms single half sine wave superimposed on rated load	I _{FSM}	150						А		
Junction temperature	T_J	-55 to +150					°C			
Storage temperature	T_{STG}	-55 to +150					°C			

Taiwan Semiconductor

THERMAL PERFORMANCE					
PARAMETER	SYMBOL	TYP	UNIT		
Junction-to-case resistance	R _{eJC}	2	°C/W		

PARAMETER		CONDITIONS SYMBO		TYP	MAX	UNIT
(4)	HERA801G HERA802G HERA803G HERA804G			-	1.0	V
Forward voltage ⁽¹⁾	HERA805G	I _F = 8A, T _J = 25°C	V _F	-	1.3	V
	HERA806G HERA807G HERA808G			-	1.7	V
Reverse current @ rated V _R ⁽²⁾		T _J = 25°C		-	10	μΑ
		T _J = 125°C	- I _R	-	400	μΑ
Junction capacitance	HERA801G HERA802G HERA803G HERA804G HERA805G	1MHz, V _R = 4.0V	CJ	65	-	pF
	HERA806G HERA807G HERA808G			55	-	pF
Reverse recovery time	HERA801G HERA802G HERA803G HERA804G HERA805G	IF = 0.5A, IR = 1.0A Irr = 0.25A	t _{rr}	-	50	ns
	HERA806G HERA807G HERA808G			-	80	ns

Notes:

- 1. Pulse test with PW = 0.3ms
- 2. Pulse test with PW = 30ms

ORDERING INFORMATION					
ORDERING CODE(1)(2)	PACKAGE	PACKING			
HERA8xG	TO-220AC	50 / Tube			
HERA8xGH	TO-220AC	50 / Tube			

Notes:

- 1. "x" defines voltage from 50V(HERA801G) to 1000V(HERA808G)
- 2. "H" means AEC-Q101 qualified



CHARACTERISTICS CURVES

(T_A = 25°C unless otherwise noted)

Fig.1 Forward Current Derating Curve

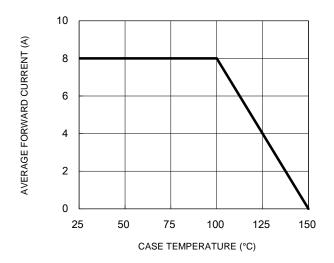


Fig.3 Typical Reverse Characteristics

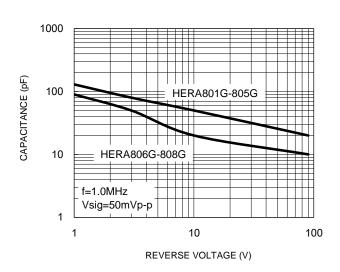
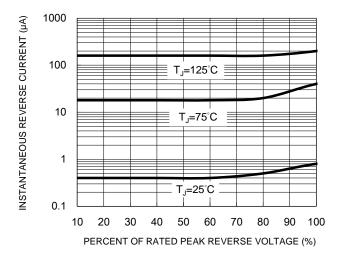


Fig.2 Typical Junction Capacitance

Fig.4 Typical Forward Characteristics



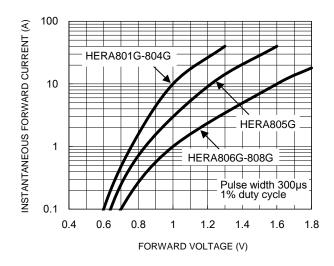
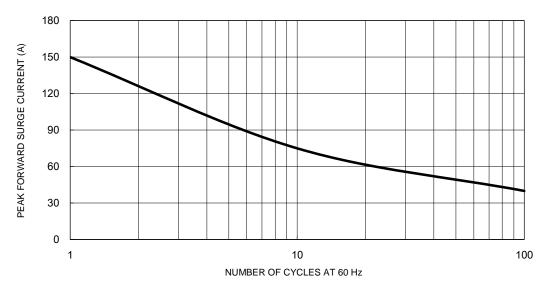


Fig.5 Maximum Non-Repetitive Forward Surge Current

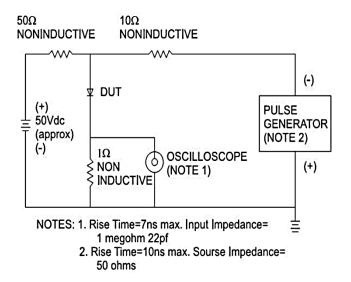


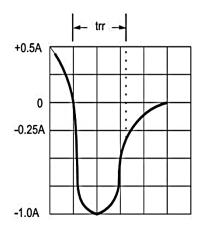


CHARACTERISTICS CURVES

 $(T_A = 25^{\circ}C \text{ unless otherwise noted})$

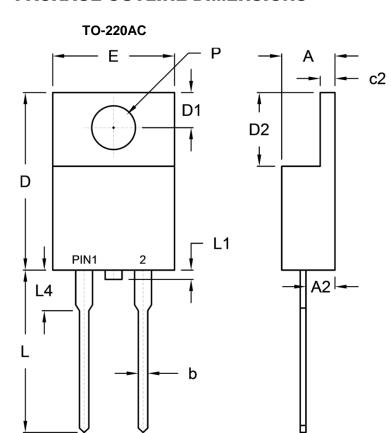
Fig.6 Reverse Recovery Time Characteristic and Test Circuit Diagram







PACKAGE OUTLINE DIMENSIONS



DIM.	Unit	(mm)	Unit (inch)	
Dilvi.	Min.	Max.	Min.	Max.
Α	4.42	4.76	0.174	0.187
A2	2.20	2.80	0.087	0.110
b	0.68	0.94	0.027	0.037
С	0.35	0.64	0.014	0.025
c2	1.14	1.40	0.045	0.055
D	14.60	16.00	0.575	0.630
D1	2.62	3.44	0.103	0.135
D2	5.84	6.86	0.230	0.270
E	-	10.50	-	0.413
e1	4.95	5.20	0.195	0.205
L	13.19	14.79	0.519	0.582
L1	0.00	1.60	0.000	0.063
L4	2.80	4.20	0.110	0.165
Р	3.54	4.00	0.139	0.157

MARKING DIAGRAM



e1

P/N = Marking Code G = Green Compound

С

YWW = Date Code F = Factory Code



Taiwan Semiconductor

Notice

Specifications of the products displayed herein are subject to change without notice. TSC or anyone on its behalf assumes no responsibility or liability for any errors or inaccuracies.

Purchasers are solely responsible for the choice, selection, and use of TSC products and TSC assumes no liability for application assistance or the design of Purchasers' products.

Information contained herein is intended to provide a product description only. No license, express or implied, to any intellectual property rights is granted by this document. Except as provided in TSC's terms and conditions of sale for such products, TSC assumes no liability whatsoever, and disclaims any express or implied warranty, relating to sale and/or use of TSC products including liability or warranties relating to fitness for a particular purpose, merchantability, or infringement of any patent, copyright, or other intellectual property right.

The products shown herein are not designed for use in medical, life-saving, or life-sustaining applications. Customers using or selling these products for use in such applications do so at their own risk and agree to fully indemnify TSC for any damages resulting from such improper use or sale.