

5A, 50V - 1000V Surface Mount Rectifier

FEATURES

TAIWAN

Glass passivated chip junction

EMICONDUCTOR

- Ideal for automated placement
- Low forward voltage drop
- High current capability
- High surge current capability
- Moisture sensitivity level: level 1, per J-STD-020
- RoHS Compliant
- Halogen-free according to IEC 61249-2-21

APPLICATIONS

- Switching mode power supply (SMPS)
- Adapters
- Lighting application
- Converter

MECHANICAL DATA

- Case: DO-214AB (SMC)
- Molding compound meets UL 94V-0 flammability rating
- Terminal: Matte tin plated leads, solderable per J-STD-002
- Meet JESD 201 class 2 whisker test
- Polarity: Indicated by cathode band
- Weight: 0.210g (approximately)

KEY PARAMETERS				
PARAMETER VALUE UNI				
١ _F	5	А		
V _{RRM}	50 - 1000	V		
I _{FSM}	100	А		
T _{J MAX}	150	°C		
Package	DO-214AB (SMC)			
Configuration	Single die			





DO-214AB (SMC)



ABSOLUTE MAXIMUM RATINGS (T _A = 25°C unless otherwise noted)									
PARAMETER	SYMBOL	S5A	S5B	S5D	S5G	S5J	S5K	S5M	UNIT
Marking code on the device		S5A	S5B	S5D	S5G	S5J	S5K	S5M	
Repetitive peak reverse voltage	V _{RRM}	50	100	200	400	600	800	1000	V
Reverse voltage, total rms value	V _{R(RMS)}	35	70	140	280	420	560	700	V
Forward current	I _F	5				А			
Peak forward surge current, 8.3ms single half sine wave superimposed on rated load	I _{FSM}	100					A		
Junction temperature	TJ	- 55 to +150			°C				
Storage temperature	T _{STG}	- 55 to +150			°C				



THERMAL PERFORMANCE				
PARAMETER	SYMBOL	ТҮР	UNIT	
Junction-to-lead thermal resistance	R _{θJL}	13	°C/W	
Junction-to-ambient thermal resistance	R _{eja}	47	°C/W	

ELECTRICAL SPECIFICATIONS (T _A = 25°C unless otherwise noted)					
PARAMETER	CONDITIONS	SYMBOL	ТҮР	MAX	UNIT
Forward voltage ⁽¹⁾	$I_F = 5A, T_J = 25^{\circ}C$	V _F	-	1.15	V
Reverse current @ rated $V_R^{(2)}$	$T_J = 25^{\circ}C$	I _R	-	10	μA
	T _J = 125°C		-	250	μA
Junction capacitance	1MHz, V _R = 4.0V	CJ	60	-	pF
Reverse recovery time	$I_F = 0.5A, I_R = 1.0A, I_{rr} = 0.25A$	t _{rr}	1500	-	ns

Notes:

1. Pulse test with PW = 0.3ms

2. Pulse test with PW = 30ms

ORDERING INFORMATION				
ORDERING CODE ⁽¹⁾	PACKAGE	PACKING		
S5x	DO-214AB (SMC)	3,000 / Tape & Reel		

Notes:

1. "x" defines voltage from 50V(S5A) to 1000V(S5M)



CHARACTERISTICS CURVES

 $(T_A = 25^{\circ}C \text{ unless otherwise noted})$

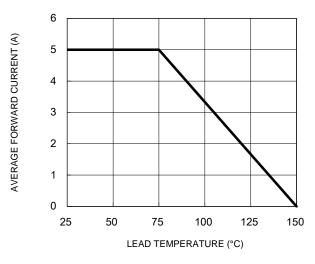
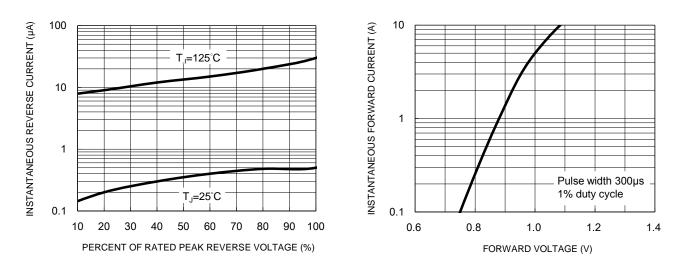


Fig.1 Forward Current Derating Curve

Fig.3 Typical Reverse Characteristics



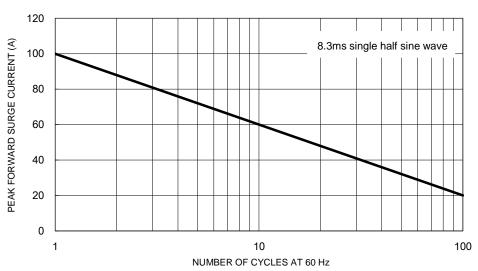


Fig.5 Maximum Non-Repetitive Forward Surge Current

Fig.2 Typical Junction Capacitance

100

10

1

f=1.0MHz Vsig=50mVp-p

CAPACITANCE (pF)

Fig.4 Typical Forward Characteristics

10

REVERSE VOLTAGE (V)

100





CHARACTERISTICS CURVES

 $(T_A = 25^{\circ}C \text{ unless otherwise noted})$

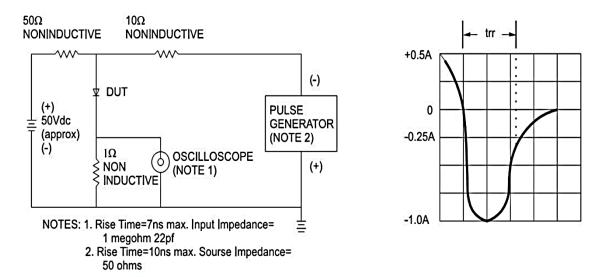
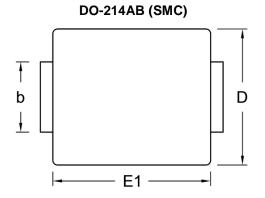
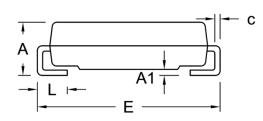


Fig.6 Reverse Recovery Time Characteristic And Test Circuit Diagram



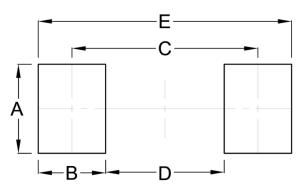
PACKAGE OUTLINE DIMENSIONS





DIM. Unit (r		(mm)	Unit (inch)		
	Min.	Max.	Min.	Max.	
A	2.00	2.62	0.079	0.103	
A1	0.10	0.20	0.004	0.008	
b	2.90	3.20	0.114	0.126	
с	0.15	0.31	0.006	0.012	
D	5.59	6.22	0.220	0.245	
E	7.75	8.13	0.305	0.320	
E1	6.60	7.11	0.260	0.280	
L	1.00	1.60	0.039	0.063	

SUGGESTED PAD LAYOUT



Symbol	Unit (mm)	Unit (inch)
A	3.30	0.130
В	2.50	0.098
С	6.90	0.272
D	4.40	0.173
E	9.40	0.370

MARKING DIAGRAM



- P/N = Marking Code
- G = Green Compound
- YW = Date Code

F = Factory Code



Notice

Specifications of the products displayed herein are subject to change without notice. TSC or anyone on its behalf, assumes no responsibility or liability for any errors or inaccuracies.

Purchasers are solely responsible for the choice, selection, and use of TSC products and TSC assumes no liability for application assistance or the design of Purchasers' products.

Information contained herein is intended to provide a product description only. No license, express or implied, to any intellectual property rights is granted by this document. Except as provided in TSC's terms and conditions of sale for such products, TSC assumes no liability whatsoever, and disclaims any express or implied warranty, relating to sale and/or use of TSC products including liability or warranties relating to fitness for a particular purpose, merchantability, or infringement of any patent, copyright, or other intellectual property right.

The products shown herein are not designed for use in medical, life-saving, or life-sustaining applications. Customers using or selling these products for use in such applications do so at their own risk and agree to fully indemnify TSC for any damages resulting from such improper use or sale.