

3A, 20V - 40V Schottky Barrier Surface Mount Rectifier

FEATURES

- Low power loss, high efficiency
- Ideal for automated placement
- Guard ring for overvoltage protection
- High surge current capability
- Moisture sensitivity level: level 1, per J-STD-020
- RoHS Compliant
- Halogen-free according to IEC 61249-2-21

APPLICATIONS

- Switching mode power supply (SMPS)
- Adapters
- Lighting application
- Converter

MECHANICAL DATA

- Case: DO-214AB (SMC)
- Molding compound meets UL 94V-0 flammability rating
- Terminal: Matte tin plated leads, solderable per J-STD-002
- Meet JESD 201 class 2 whisker test
- Polarity: Indicated by cathode band
- Weight: 0.210g (approximately)

KEY PARAMETERS			
PARAMETER	VALUE	UNIT	
I _F	3	Α	
V_{RRM}	20 - 40	V	
I _{FSM}	100	Α	
T _{J MAX}	125	°C	
Package	DO-214AB (SMC)		
Configuration	Single die		





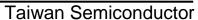




DO-214AB (SMC)



ABSOLUTE MAXIMUM RATINGS (T _A = 25°C unless otherwise noted)					
PARAMETER	SYMBOL	SSL32	SSL33	SSL34	UNIT
Marking code on the device		SL32	SL33	SL34	
Repetitive peak reverse voltage	V_{RRM}	20	30	40	V
Reverse voltage, total rms value	$V_{R(RMS)}$	14 21 28		28	V
Forward current	I _F	3		А	
Peak forward surge current, 8.3ms single half sine-wave superimposed on rated load	I _{FSM}	100		А	
Junction temperature	TJ	- 55 to +125		°C	
Storage temperature	T _{STG}	- 55 to +150		°C	





THERMAL PERFORMANCE				
PARAMETER	SYMBOL	TYP	UNIT	
Junction-to-lead thermal resistance	R _{OJL}	17	°C/W	
Junction-to-ambient thermal resistance	$R_{\Theta JA}$	55	°C/W	

ELECTRICAL SPECIFICATIONS (T _A = 25°C unless otherwise noted)						
PARAMETER		CONDITIONS	SYMBOL	TYP	MAX	UNIT
Forward voltage ⁽¹⁾		I _F = 3A, T _J = 25°C	V _F	-	0.41	V
Reverse current @ rated V _R ⁽²⁾	SSL32 SSL33	T _J = 25°C	. I _R	-	0.2	mA
	SSL34			-	0.5	mA
	SSL32 SSL33	T _J = 100°C		-	50	mA
	SSL34			-	100	mA

Notes:

- 1. Pulse test with PW = 0.3ms
- 2. Pulse test with PW = 30ms

ORDERING INFORMATION			
ORDERING CODE ⁽¹⁾	PACKAGE	PACKING	
SSL3x	DO-214AB (SMC)	3,000 / Tape & Reel	

Notes:

1. "x" defines voltage from 20V(SSL32) to 40V(SSL34)



CHARACTERISTICS CURVES

 $(T_A = 25^{\circ}C \text{ unless otherwise noted})$

Fig.1 Forward Current Derating Curve

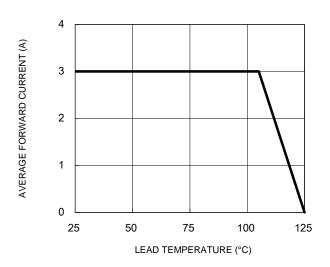


Fig.3 Typical Reverse Characteristics

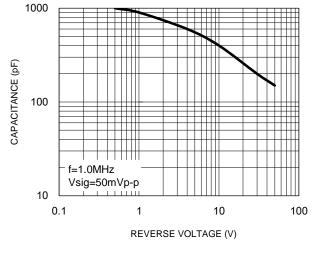
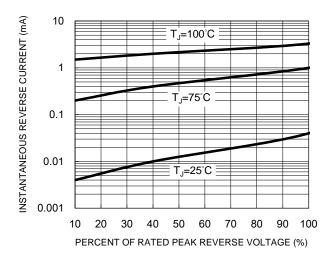


Fig.2 Typical Junction Capacitance

Fig.4 Typical Forward Characteristics



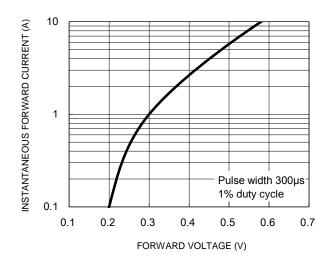
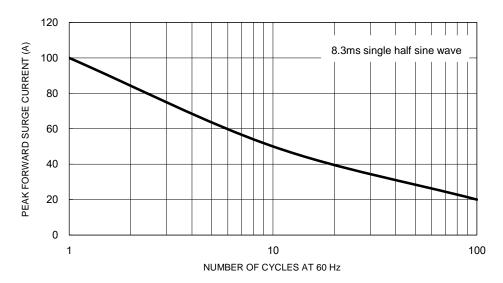
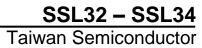


Fig.5 Maximum Non-Repetitive Forward Surge Current

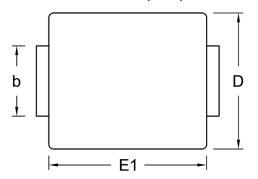


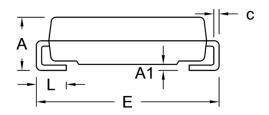




PACKAGE OUTLINE DIMENSIONS

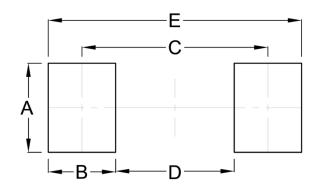
DO-214AB (SMC)





DIM.	Unit (mm)		Unit ((inch)	
Dilvi.	Min.	Max.	Min.	Max.	
Α	2.00	2.62	0.079	0.103	
A1	0.10	0.20	0.004	0.008	
b	2.90	3.20	0.114	0.126	
С	0.15	0.31	0.006	0.012	
D	5.59	6.22	0.220	0.245	
E	7.75	8.13	0.305	0.320	
E1	6.60	7.11	0.260	0.280	
L	1.00	1.60	0.039	0.063	

SUGGESTED PAD LAYOUT



Symbol	Unit (mm)	Unit (inch)
Α	3.30	0.130
В	2.50	0.098
С	6.90	0.272
D	4.40	0.173
E	9.40	0.370

MARKING DIAGRAM



P/N = Marking Code G = Green Compound

ΥW = Date Code F = Factory Code



Taiwan Semiconductor

Notice

Specifications of the products displayed herein are subject to change without notice. TSC or anyone on its behalf, assumes no responsibility or liability for any errors or inaccuracies.

Purchasers are solely responsible for the choice, selection, and use of TSC products and TSC assumes no liability for application assistance or the design of Purchasers' products.

Information contained herein is intended to provide a product description only. No license, express or implied, to any intellectual property rights is granted by this document. Except as provided in TSC's terms and conditions of sale for such products, TSC assumes no liability whatsoever, and disclaims any express or implied warranty, relating to sale and/or use of TSC products including liability or warranties relating to fitness for a particular purpose, merchantability, or infringement of any patent, copyright, or other intellectual property right.

The products shown herein are not designed for use in medical, life-saving, or life-sustaining applications. Customers using or selling these products for use in such applications do so at their own risk and agree to fully indemnify TSC for any damages resulting from such improper use or sale.