CMLT8099

SURFACE MOUNT SILICON DUAL NPN TRANSISTOR



APPLICATIONS:

• Small signal general purpose amplifiers

Central Semiconductor Corp.

www.centralsemi.com

DESCRIPTION:

The CENTRAL SEMICONDUCTOR CMLT8099 consists of two individual, isolated 8099 NPN silicon transistors, manufactured by the epitaxial planar process and epoxy molded in an SOT-563 surface mount package. This device has been designed for small signal general purpose amplifier applications.

MARKING CODE: C89

FEATURES:

- Device is Halogen Free by design
- Current I_C=500mA
- Voltage V_{CEO}=80V

MAXIMUM RATINGS: (T _A =25°C)	SYMBOL		UNITS
Collector-Base Voltage	V_{CBO}	80	V
Collector-Emitter Voltage	V_{CEO}	80	V
Emitter-Base Voltage	V_{EBO}	6.0	V
Continous Collector Current	$I_{\mathbb{C}}$	500	mA
Power Dissipation	P_{D}	350	mW
Operating and Storage Junction Temperature	T _J , T _{stg}	-65 to +150	°C
Thermal Resistance	$\Theta_{\sf JA}$	357	°C/W

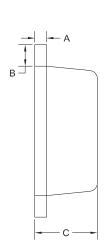
SYMBOL	TEST CONDITIONS	MÍN	MAX	UNITS
I _{CBO}	V _{CB} =80V		0.1	μΑ
I _{EBO}	V _{BE} =6.0V		0.1	μΑ
BV_{CBO}	I _C =100μA	80		V
BVCEO	I _C =10mA	80		V
BV _{EBO}	I _E =10μA	6.0		V
V _{CE(SAT)}	I _C =100mA, I _B =5.0mA		0.4	V
VCE(SAT)	I _C =100mA, I _B =10mA		0.3	V
V _{BE(ON)}	V_{CE} =5.0V, I_{C} =10mA	0.6	0.8	V
h _{FE}	V_{CE} =5.0V, I_{C} =1.0mA	100	300	
h _{FE}	V _{CE} =5.0V, I _C =10mA	100		
h _{FE}	V _{CE} =5.0V, I _C =100mA	75		
f_T	V_{CE} =5.0V, I_{C} =10mA, f=100MHz	150		MHz
C _{ob}	V_{CB} =10V, I_E =0, f=1.0MHz		6.0	pF
C _{ib}	V _{BE} =0.5V, I _C =0, f=1.0MHz		60	pF

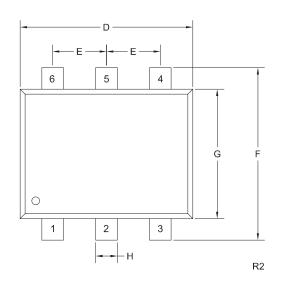
CMLT8099

SURFACE MOUNT SILICON DUAL NPN TRANSISTOR

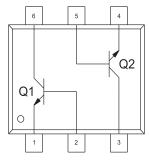


SOT-563 CASE - MECHANICAL OUTLINE





PIN CONFIGURATION



DIMENSIONS							
	INCHES		MILLIMETERS				
SYMBOL	MIN	MAX	MIN	MAX			
Α	0.0027	0.007	0.07	0.18			
В	0.008		0.20				
С	0.017	0.024	0.45	0.60			
D	0.059	0.067	1.50	1.70			
E	0.020		0.50				
F	0.059	0.067	1.50	1.70			
G	0.043	0.051	1.10	1.30			
Н	0.006	0.012	0.15	0.30			
SOT-563 (REV: R2)							

LEAD CODE:

- 1) Emitter Q1
- 2) Base Q1
- 3) Collector Q2
- 4) Emitter Q2
- 5) Base Q2

6) Collector Q1

MARKING CODE: C89

R4 (2-May 2019)

OUTSTANDING SUPPORT AND SUPERIOR SERVICES



PRODUCT SUPPORT

Central's operations team provides the highest level of support to insure product is delivered on-time.

- Supply management (Customer portals)
- · Inventory bonding
- · Consolidated shipping options

- · Custom bar coding for shipments
- · Custom product packing

DESIGNER SUPPORT/SERVICES

Central's applications engineering team is ready to discuss your design challenges. Just ask.

- Free guick ship samples (2nd day air)
- Online technical data and parametric search
- SPICE models
- · Custom electrical curves
- · Environmental regulation compliance
- · Customer specific screening
- · Up-screening capabilities

- Special wafer diffusions
- PbSn plating options
- Package details
- Application notes
- · Application and design sample kits
- · Custom product and package development

REQUESTING PRODUCT PLATING

- 1. If requesting Tin/Lead plated devices, add the suffix "TIN/LEAD" to the part number when ordering (example: 2N2222A TIN/LEAD).
- 2. If requesting Lead (Pb) Free plated devices, add the suffix "PBFREE" to the part number when ordering (example: 2N2222A PBFREE).

CONTACT US

Corporate Headquarters & Customer Support Team

Central Semiconductor Corp. 145 Adams Avenue Hauppauge, NY 11788 USA

Main Tel: (631) 435-1110 Main Fax: (631) 435-1824

Support Team Fax: (631) 435-3388

www.centralsemi.com

Worldwide Field Representatives: www.centralsemi.com/wwreps

Worldwide Distributors:

www.centralsemi.com/wwdistributors

For the latest version of Central Semiconductor's **LIMITATIONS AND DAMAGES DISCLAIMER**, which is part of Central's Standard Terms and Conditions of sale, visit: www.centralsemi.com/terms

www.centralsemi.com (001)