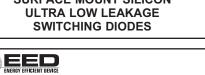
**CMPD6001** CMPD6001A CMPD6001C **CMPD6001S** 

# SURFACE MOUNT SILICON **ULTRA LOW LEAKAGE**





Semiconductor Corp.

www.centralsemi.com

## **DESCRIPTION:**

The CENTRAL SEMICONDUCTOR CMPD6001 series devices are silicon switching diodes manufactured by the epitaxial planar process, designed for switching applications requiring an extremely low leakage diode.

The following configurations are available:

**SOT-23 CASE** 

CMPD6001 SINGLE MARKING CODE: ULO CMPD6001A DUAL, COMMON ANODE MARKING CODE: ULA CMPD6001C DUAL, COMMON CATHODE MARKING CODE: ULC CMPD6001S DUAL, IN SERIES MARKING CODE: ULS

MAXIMUM RATINGS: (T <sub>A</sub> =25°C)	SYMBOL		UNITS
Continuous Reverse Voltage	$V_{R}$	75	V
Peak Repetitive Reverse Voltage	$V_{RRM}$	100	V
Continuous Forward Current	I <sub>F</sub>	250	mA
Peak Repetitive Forward Current	I <sub>FRM</sub>	250	mA
Peak Forward Surge Current, tp=1.0µs	IFSM	4.0	Α
Peak Forward Surge Current, tp=1.0s	<sup>I</sup> FSM	1.0	Α
Power Dissipation	$P_{D}$	350	mW
Operating and Storage Junction Temperature	T <sub>J</sub> , T <sub>stg</sub>	-65 to +150	°C
Thermal Resistance	$\Theta_{\sf JA}$	357	°C/W

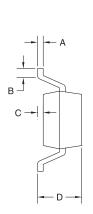
ELECTRICAL	CHARACTERISTICS PER DIODE: (T	A=25°C unless	s otherwise noted)	
SYMBOL	TEST CONDITIONS	MIN	MAX	UNITS
$I_{R}$	V <sub>R</sub> =75V		500	pA
$BV_R$	I <sub>R</sub> =100μA	100		V
$V_{F}$	I <sub>F</sub> =1.0mA		0.85	V
VF	I <sub>F</sub> =10mA		0.95	V
$V_{F}$	I <sub>F</sub> =100mA		1.1	V
CJ	$V_R=0$ , $f=1.0MHz$		2.0	pF
t <sub>rr</sub>	$I_R=I_F=10$ mA, $I_{rr}=1.0$ mA, $R_L=100$ $\Omega$		3.0	μs

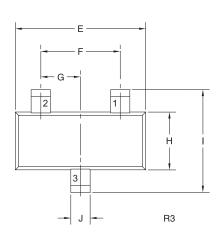
**CMPD6001** CMPD6001A CMPD6001C **CMPD6001S** 

SURFACE MOUNT SILICON **ULTRA LOW LEAKAGE SWITCHING DIODES** 



## **SOT-23 CASE - MECHANICAL OUTLINE**

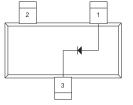


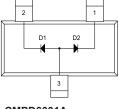


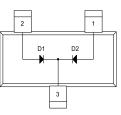
DIMENSIONS							
	INCHES		MILLIMETERS				
SYMBOL	MIN	MAX	MIN	MAX			
Α	0.003	0.007	0.08	0.18			
В	0.006	-	0.15	-			
С	-	0.005	-	0.13			
D	0.035	0.043	0.89	1.09			
E	0.110	0.120	2.80	3.05			
F	0.075		1.90				
G	0.037		0.95				
Н	0.047	0.055	1.19	1.40			
	0.083	0.098	2.10	2.49			
J	0.014	0.020	0.35	0.50			

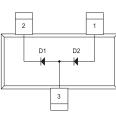
SOT-23 (REV: R3)

#### **PIN CONFIGURATIONS**









### **CMPD6001**

## LEAD CODE:

- 1) Anode
- 2) No Connection
- 3) Cathode

# CMPD6001A

# **LEAD CODE:**

- 1) Cathode D2
- 2) Cathode D1
- 3) Anode D1, D2

# MARKING CODE: ULA

### CMPD6001C

## LEAD CODE:

- 1) Anode D2
- 2) Anode D1
- 3) Cathode D1, D2

### **CMPD6001S**

## LEAD CODE:

- 1) Anode D2
- 2) Cathode D1
- 3) Anode D1, Cathode D2

**MARKING CODE: ULO** 

MARKING CODE: ULC

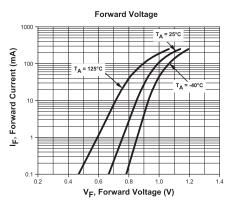
MARKING CODE: ULS

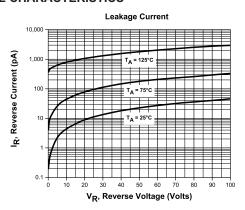
CMPD6001 CMPD6001A CMPD6001C CMPD6001S

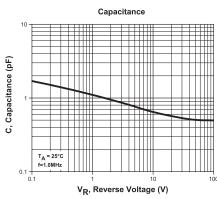
SURFACE MOUNT SILICON ULTRA LOW LEAKAGE SWITCHING DIODES

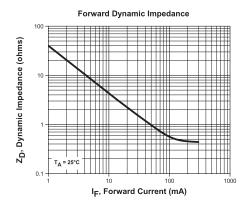


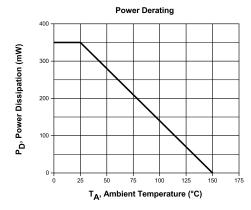
# TYPICAL ELECTRICAL CHARACTERISTICS











R6 (16-February 2017)

### **OUTSTANDING SUPPORT AND SUPERIOR SERVICES**



#### PRODUCT SUPPORT

Central's operations team provides the highest level of support to insure product is delivered on-time.

- Supply management (Customer portals)
- · Inventory bonding
- · Consolidated shipping options

- · Custom bar coding for shipments
- · Custom product packing

#### **DESIGNER SUPPORT/SERVICES**

Central's applications engineering team is ready to discuss your design challenges. Just ask.

- Free guick ship samples (2<sup>nd</sup> day air)
- Online technical data and parametric search
- SPICE models
- · Custom electrical curves
- · Environmental regulation compliance
- · Customer specific screening
- · Up-screening capabilities

- Special wafer diffusions
- PbSn plating options
- Package details
- Application notes
- · Application and design sample kits
- · Custom product and package development

#### REQUESTING PRODUCT PLATING

- 1. If requesting Tin/Lead plated devices, add the suffix "TIN/LEAD" to the part number when ordering (example: 2N2222A TIN/LEAD).
- 2. If requesting Lead (Pb) Free plated devices, add the suffix "PBFREE" to the part number when ordering (example: 2N2222A PBFREE).

#### **CONTACT US**

#### Corporate Headquarters & Customer Support Team

Central Semiconductor Corp. 145 Adams Avenue Hauppauge, NY 11788 USA

Main Tel: (631) 435-1110 Main Fax: (631) 435-1824

Support Team Fax: (631) 435-3388

www.centralsemi.com

Worldwide Field Representatives: www.centralsemi.com/wwreps

**Worldwide Distributors:** 

www.centralsemi.com/wwdistributors

For the latest version of Central Semiconductor's **LIMITATIONS AND DAMAGES DISCLAIMER**, which is part of Central's Standard Terms and Conditions of sale, visit: <a href="https://www.centralsemi.com/terms">www.centralsemi.com/terms</a>

www.centralsemi.com (001)