ATC 506WLSN1R47KT694T Ultra-Broadband SMT Inductor

Features:

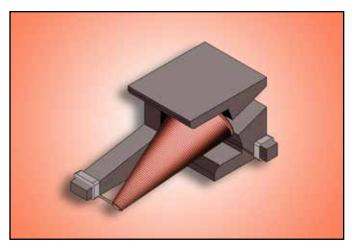
- Inductance: 1.47 μH
- Operating Frequency:
- 2.8 MHz (-3 dB roll-off) through 40+ GHz, typ.
- Insertion Loss (shunt mounted): <0.4 dB, typ.
- Return Loss (shunt mounted): >17 dB, typ.
- Operating Temperature Range: -55°C to +125°C
- Lead-Free, RoHS Compliant Terminations

ATC, the industry leader, is introducing the new 506WLS Series High Frequency Ultra-Broadband Inductor (UBL). This unique component provides low insertion loss and an excellent match over multiple octaves of frequency spectrum.

The 506WLS is ideal for ultra-broadband DC decoupling networks and bias tee applications in optical communications systems and equipment using high-speed digital logic.

Electrical Specifications:

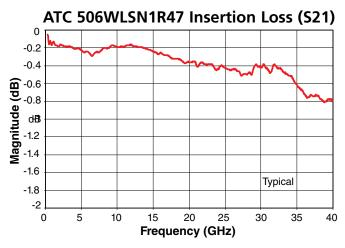
- Inductance: 1.47 µH ±10%*
- Rated DC Current (IDC max.): 694 mA**
- DC Resistance (R_{DC} typ.): 0.33 Ω, typ. at +20°C, 10 mA current.

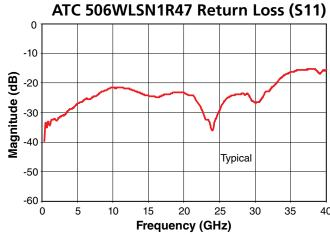


New Design

Advantages:

- Ultra-Broadband Performance
- Ultra-Low Insertion Loss
- Flat Frequency Response
- Excellent Return Loss Through 40 GHz
- Unit-to-Unit Performance Repeatability
- Rugged Powdered Iron Core
- *Inductance: measured at 1 MHz, 0.1 Vrms, 0 mA dc with HP4291A impedance analyzer
- **Current Rating: based on a 100 °C temperature rise from a 25°C ambient.





AMERICAN
ATC North America
sales@atceramics.com

TECHNICAL

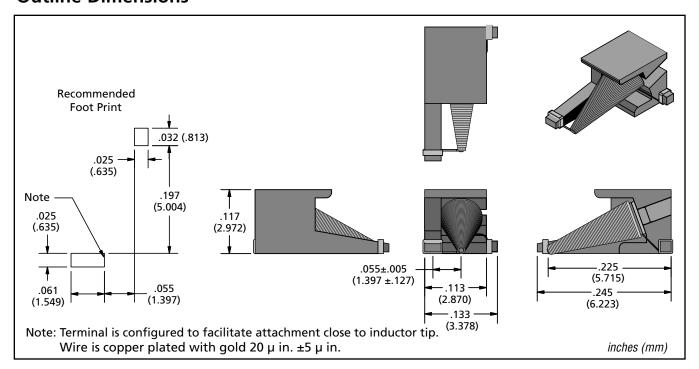
ATC Europe saleseur@atceramics.com

CERAMICS

ATC Asia sales@atceramics-asia.com

ENGINEERS'
CHOICE®
ISO 9001 REGISTERED
COMPANY
ATC # 001-1118

Outline Dimensions



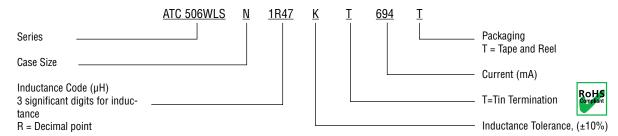
Mechanical Configurations

Size	Length (L)	Width (W)	Height (H)	Cu Wire Size (AWG)	Number of Turns
N	0.245 (6.223)	0.133 (3.378)	0.117 (2.972)	38	40

Unless noted otherwise, all dimensions are held to ±0.10 (.254)

inches (mm)

ATC PART NUMBER CODE



The above part number refers to a 506WLS Series, Case Size N, 1.47 µH inductor, K tolerance (±10%, typ.), with Tin Termination (T), 694 mA, tape and reel packaging..

ATC accepts orders for our parts using designations with or without the "ATC" prefix.

Consult factory for additional performance data.

Sales of ATC products are subject to the terms and conditions contained in American Technical Ceramics Corp. Terms and Conditions of Sale (ATC document #001-992). Copies of these terms and conditions will be provided upon request. They may also be viewed on ATC's website at www.atceramics.com/productfinder/default.asp. Click on the link for Terms and Conditions of Sale.

ATC has made every effort to have this information as accurate as possible. However, no responsibility is assumed by ATC for its use, nor for any infringements of rights of third parties which may result from its use. ATC reserves the right to revise the content or modify its product line without prior notice.

 $\ensuremath{\mathbb{O}}$ 2012 American Technical Ceramics Corp. All Rights Reserved.

ATC # 001-1118 Rev. G; 8/17



TECHNICAL

ATC Europe saleseur@atceramics.com

CERAMICS

ATC Asia sales@atceramics-asia.com

