EMC Components

3-terminal filters Signal line **MEM** series



MEM1005PP type



FEATURES


- O Multilayer chip EMC filter.
- O Monolithic structure makes it highly reliable.
- O Has sharp attenuation characteristics with excellent EMC suppression.
- $\bigcirc \pi$ -type circuit is used.
- Compact with a low profile design.
- PP type products are the new standard type products that have both large current and low resistance.
- Operating temperature range: -55 to +125°C

APPLICATION

O Smart phones, tablet terminals, disclosed is a wireless communication device for base stations, etc. Note PCs, various modules such as camera modules. DSCs, video games, portable memory audio devices, WLANs, SSDs

O Application guides: Smart phones/tablets

PART NUMBER CONSTRUCTION



CHARACTERISTICS SPECIFICATION TABLE

Cutoff frequency	Insertion loss	Rated voltage	Rated current*	Part No.
(MHz)	(dB)	(V)max.	(mA)max.	
250	30[700MHz to 3GHz]	10	350	MEM1005PP251T001

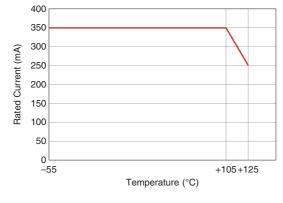
*Please refer to the graph of rated current vs. temperature characteristics (derating) about the rating current at 105°C or more in rated current.

Measurement equipment

Measurement item	Product No.	Manufacturer		
Frequency characteristics	N5230C	Keysight Technologies		

* Equivalent measurement equipment may be used.

Rated current vs. temperature characteristics (derating)



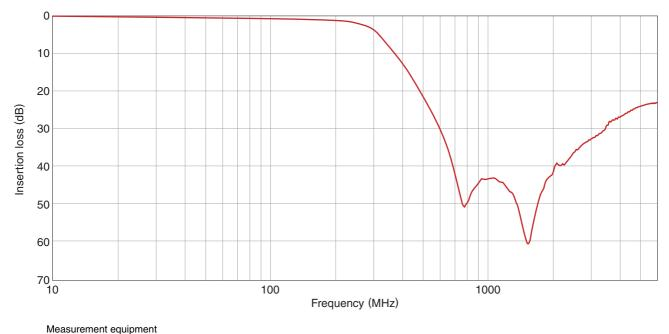


A Please be sure to request delivery specifications that provide further details on the features and specifications of the products for proper and safe use. (1/4)Please note that the contents may change without any prior notice due to reasons such as upgrading.

20190207

MEM1005PP type

■ INSERTION LOSS VS. FREQUENCY CHARACTERISTICS



model official official	
Product No.	Manufacturer
N5230C	Keysight Technologies

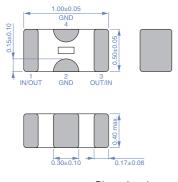
* Equivalent measurement equipment may be used.

Please be sure to request delivery specifications that provide further details on the features and specifications of the products for proper and safe use.
(2/4)
Please note that the contents may change without any prior notice due to reasons such as upgrading.
20190207

3tf_commercial_signal_mem1005pp_en

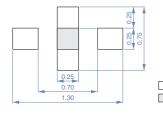
MEM1005PP type

SHAPE & DIMENSIONS



Dimensions in mm

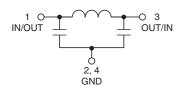
RECOMMENDED LAND PATTERN

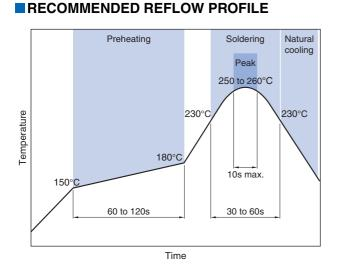


Land pattern Land pattern + Solder resis

Dimensions in mm

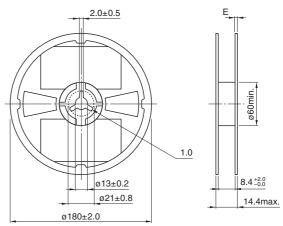
CIRCUIT DIAGRAM





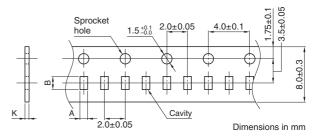
PACKAGING STYLE

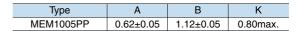


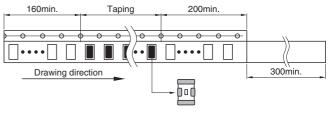


Dimensions in mm

TAPE DIMENSIONS







Dimensions in mm

PACKAGE QUANTITY

Package quantity 10,000 pcs/reel

TEMPERATURE RANGE, INDIVIDUAL WEIGHT

•	rating	Storage	Individual
	ture range	temperature range*	weight
–55 to	+125 °C	–55 to +125 °C	0.6 mg

* The storage temperature range is for after the assembly.

Please be sure to request delivery specifications that provide further details on the features and specifications of the products for proper and safe use. (3/4) Please note that the contents may change without any prior notice due to reasons such as upgrading.

REMINDERS FOR USING THESE PRODUCTS

Before using these products, be sure to request the delivery specifications.

SAFETY REMINDERS

Please pay sufficient attention to the warnings for safe designing when using this products.

The storage period is less than 12 months. Be sure to follow the storage conditions (temperature: 5 to 40°C, humidity: 10 to 75% RH o less).					
If the storage period elapses, the soldering of the terminal electrodes may deteriorate.					
O Do not use or store in locations where there are conditions such as g	\bigcirc Do not use or store in locations where there are conditions such as gas corrosion (salt, acid, alkali, etc.).				
 Before soldering, be sure to preheat components. The preheating temperature should be set so that the temperature difference between the solder temperature and chip temperature does not exceed 150°C. 					
Soldering corrections after mounting should be within the range of the conditions determined in the specifications. If overheated, a short circuit, performance deterioration, or lifespan shortening may occur.					
When embedding a printed circuit board where a chip is mounted to a set, be sure that residual stress is not given to the chip due to the overall distortion of the printed circuit board and partial distortion such as at screw tightening portions.					
Self heating (temperature increase) occurs when the power is turned ON, so the tolerance should be sufficient for the set thermal design.					
 Carefully lay out the coil for the circuit board design of the non-magnetic shield type. A malfunction may occur due to magnetic interference. 					
OUse a wrist band to discharge static electricity in your body through t	he grounding wire.				
\bigcirc Do not expose the products to magnets or magnetic fields.					
O Do not use for a purpose outside of the contents regulated in the del	ivery specifications.				
 The products listed on this catalog are intended for use in general electronic equipment (AV equipment, telecommunications equipment, home appliances, amusement equipment, computer equipment, personal equipment, office equipment, measurement equipment, industrial robots) under a normal operation and use condition. The products are not designed or warranted to meet the requirements of the applications listed below, whose performance and/or quality require a more stringent level of safety or reliability, or whose failure, malfunction or trouble could cause serious damage to society, person or property. 					
If you intend to use the products in the applications listed below or if you have special requirements exceeding the range or conditions set forth in the each catalog, please contact us.					
 (1) Aerospace/aviation equipment (2) Transportation equipment (cars, electric trains, ships, etc.) (3) Medical equipment (4) Power-generation control equipment (5) Atomic energy-related equipment (6) Seabed equipment (7) Transportation control equipment 	 (8) Public information-processing equipment (9) Military equipment (10) Electric heating apparatus, burning equipment (11) Disaster prevention/crime prevention equipment (12) Safety equipment (13) Other applications that are not considered general-purpose applications 				
When designing your equipment even for general-purpose applications, you are kindly requested to take into consideration securing pro- tection circuit/device or providing backup circuits in your equipment.					

A Please be sure to request delivery specifications that provide further details on the features and specifications of the products for proper and safe use. (4/4) Please note that the contents may change without any prior notice due to reasons such as upgrading.