# EMC Components

Chip beads For power line MPZ series (for automotive)







### **FEATURES**

- Noise reduction solution for power line.
- O Compared to the MMZ series, has low direct current resistance for compatibility with large currents, optimal for low power consumption.
- Various frequency characteristics with 2 materials of different features for countermeasures against everything from general signals to high-speed signals.
- O Performs well even in signal lines where low direct current resistance is required.
- $\bigcirc$  Operating temperature range: -55 to +125°C

### APPLICATION

O Various ECUs, powertrains, body controls, and car multimedia (telematics).

### PART NUMBER CONSTRUCTION

MPZ	1005	S	100	С	Т	D25
Series name	L×W×T dimensions 1.0×0.5x0.5 mm	Material name	Impedance (Ω) at 100MHz	Characteristic type	Packaging style	Internal code

## CHARACTERISTICS SPECIFICATION TABLE

Impedance		DC resistance	Rated current*	Part No.
[100MHz]				
(Ω)	Tolerance	<b>(</b> Ω <b>)max.</b>	(A)max.	
10	$\pm 5\Omega$	0.025	3.0	MPZ1005S100CTD25
30	±10Ω	0.035	1.7	MPZ1005S300CTD25
60	±25%	0.060	1.5	MPZ1005S600CTD25
120	±25%	0.090	1.2	MPZ1005S121CTD25
90	±25%	0.100	1.2	MPZ1005Y900CTD25

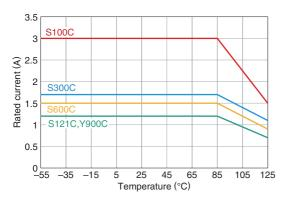
\* Please refer to the graph of rated current vs. temperature characteristics (derating) about the rating current at 85°C or more in temperature of the product.

#### Measurement equipment

Measurement item	Product No.	Manufacturer
Impedance	E4991A+16192A	Keysight Technologies
DC resistance	Type-7556	Yokogawa

\* Equivalent measurement equipment may be used.

Rated current vs. temperature characteristics (derating)

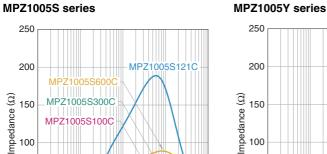


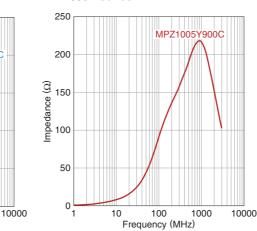


A Please be sure to request delivery specifications that provide further details on the features and specifications of the products for proper and safe use. (1/4) Please note that the contents may change without any prior notice due to reasons such as upgrading.

20190423

## Z VS. FREQUENCY CHARACTERISTICS (BY SERIES)





# Z, X, R VS. FREQUENCY CHARACTERISTICS

1000

### MPZ1005S100CTD25

10

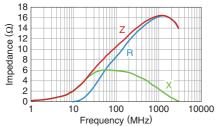
100

Frequency (MHz)

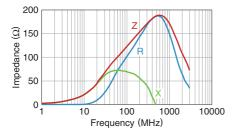
100

50

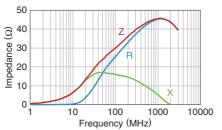
0



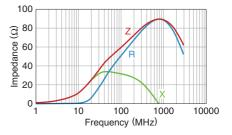
### MPZ1005S121CTD25



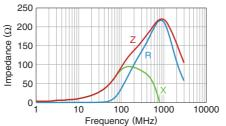
### MPZ1005S300CTD25



### MPZ1005S600CTD25



# MPZ1005Y900CTD25

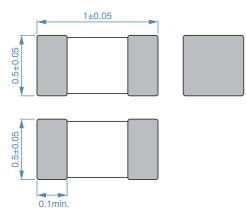


A Please be sure to request delivery specifications that provide further details on the features and specifications of the products for proper and safe use. Please note that the contents may change without any prior notice due to reasons such as upgrading. (2/4)20190423

beads\_automotive\_power\_mpz1005\_en

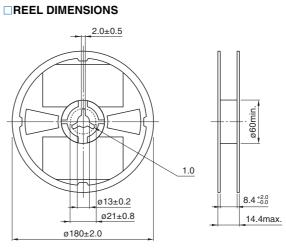
# MPZ1005 type

## **SHAPE & DIMENSIONS**



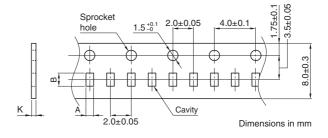
Dimensions in mm

### PACKAGING STYLE

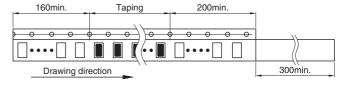


Dimensions in mm

### **TAPE DIMENSIONS**



Туре	А	В	K
MPZ1005	0.65±0.1	1.15±0.1	0.8max.



Dimensions in mm

### **PACKAGE QUANTITY**

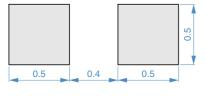
Package quantity 10,000 pcs/reel

# **TEMPERATURE RANGE, INDIVIDUAL WEIGHT**

Operating temperature range	Storage temperature range*	Individual weight	
–55 to +125°C	–55 to +125°C	1 mg	
The storage temperature range is for after the accomply			

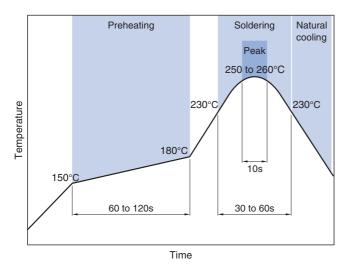
The storage temperature range is for after the assembly.

# RECOMMENDED LAND PATTERN



Dimensions in mm

# RECOMMENDED REFLOW PROFILE



# **REMINDERS FOR USING THESE PRODUCTS**

Before using these products, be sure to request the delivery specifications.

# SAFETY REMINDERS

Please pay sufficient attention to the warnings for safe designing when using this products.

The storage period is within 12 months. Be sure to follow the storage conditions (temperature: 5 to 40°C, humidity: 10 to 75% RH c less). If the storage period elapses, the soldering of the terminal electrodes may deteriorate.				
	Do not use or store in locations where there are conditions such as gas corrosion (salt, acid, alkali, etc.).			
O Before soldering, be sure to preheat components.	ture difference between the solder temperature and chip temperature			
$\supset$ Soldering corrections after mounting should be within the range of the conditions determined in the specifications. If overheated, a short circuit, performance deterioration, or lifespan shortening may occur.				
When embedding a printed circuit board where a chip is mounted to a set, be sure that residual stress is not given to the chip due to the overall distortion of the printed circuit board and partial distortion such as at screw tightening portions.				
Self heating (temperature increase) occurs when the power is turned ON, so the tolerance should be sufficient for the set therma design.				
Carefully lay out the coil for the circuit board design of the non-magnetic shield type. A malfunction may occur due to magnetic interference.				
○ Use a wrist band to discharge static electricity in your body throu	ugh the grounding wire.			
$\bigcirc$ Do not expose the products to magnets or magnetic fields.				
$\bigcirc$ Do not use for a purpose outside of the contents regulated in the	e delivery specifications.			
ment, home appliances, amusement equipment, computer equipment, industrial robots) under a normal operation and use condi The products are not designed or warranted to meet the requirer ity require a more stringent level of safety or reliability, or whose person or property.	eral electronic equipment (AV equipment, telecommunications equip- uipment, personal equipment, office equipment, measurement equip- tion. nents of the applications listed below, whose performance and/or qual- failure, malfunction or trouble could cause serious damage to society, or if you have special requirements exceeding the range or conditions			
<ol> <li>Aerospace/aviation equipment</li> <li>Transportation equipment (electric trains, ships, etc.)</li> <li>Medical equipment</li> <li>Power-generation control equipment</li> <li>Atomic energy-related equipment</li> <li>Seabed equipment</li> <li>Transportation control equipment</li> <li>Transportation control equipment</li> </ol>	<ul> <li>(8) Public information-processing equipment</li> <li>(9) Military equipment</li> <li>(10) Electric heating apparatus, burning equipment</li> <li>(11) Disaster prevention/crime prevention equipment</li> <li>(12) Safety equipment</li> <li>(13) Other applications that are not considered general-purpose applications</li> </ul>			

A Please be sure to request delivery specifications that provide further details on the features and specifications of the products for proper and safe use. Please note that the contents may change without any prior notice due to reasons such as upgrading. (4/4)