INDUCTORS

⊗TDK

Inductors for power circuits Wound metal SPM-LR series



SPM5010-LR type



FEATURES

O Magnetic shield type wound inductor for power circuits using a metallic magnetic material.

○ Low-profile product.

O Compared to ferrite wound type inductors, it is possible to achieve large current, low Rdc, and compactness.

O Low inductance variance in high-temperature environments with good DC superimposition characteristics.

O Metallic magnetic material is used, and the structure has an integrated molded coil, so hum noise is lower than with core adhesive coils.

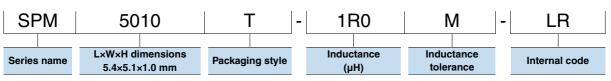
○ Operating temperature range: -40 to +125 °C (including self-temperature rise)

APPLICATION

O Tablet terminals, note PCs, HDDs, servers, VRMs, compact power supply modules, other

O Application guides: Smart phones/tablets

PART NUMBER CONSTRUCTION



CHARACTERISTICS SPECIFICATION TABLE

L	L measuring DC resistance frequency		Rated current*		Part No.		
					Isat	Itemp	
(µH)	Tolerance	(kHz)	(m Ω)max.	(m Ω)typ.	(A)typ.	(A)typ.	
0.47	±20%	100	24.2	22.0	8.0	5.3	SPM5010T-R47M-LR
0.60	±20%	100	33.5	30.4	6.8	5.0	SPM5010T-R60M-LR
1.0	±20%	100	60.5	55.0	5.0	3.3	SPM5010T-1R0M-LR
1.5	±20%	100	84.7	77.0	3.7	3.1	SPM5010T-1R5M-LR
2.2	±20%	100	110.0	100.0	3.3	2.9	SPM5010T-2R2M-LR
3.3	±20%	100	196.9	179.0	3.0	1.8	SPM5010T-3R3M-LR
4.7	±20%	100	247.3	215.0	2.4	1.7	SPM5010T-4R7M-LR
6.8	±20%	100	388.7	338.0	2.2	1.3	SPM5010T-6R8M-LR
10.0	±20%	100	483.0	420.0	1.6	1.2	SPM5010T-100M-LR

* Rated current: smaller value of either lsat or Itemp.

Isat: When based on the inductance change rate (30% below the initial value)

Itemp: When based on the temperature increase (temperature increase of 40°C by self heating)

Measurement equipment

Measurement item	Product No.	Manufacturer
L	4284A	Keysight Technologies
DC resistance	AX-111A	ADEX
Rated current Isat	4284A+42841A+42842C	Keysight Technologies

* Equivalent measurement equipment may be used.

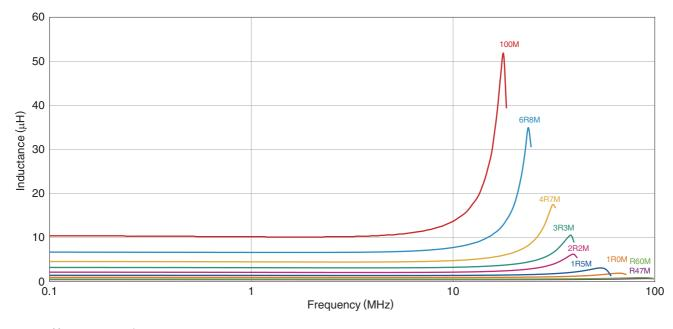


A Please be sure to request delivery specifications that provide further details on the features and specifications of the products for proper and safe use. (1/4) Please note that the contents may change without any prior notice due to reasons such as upgrading.

20210419

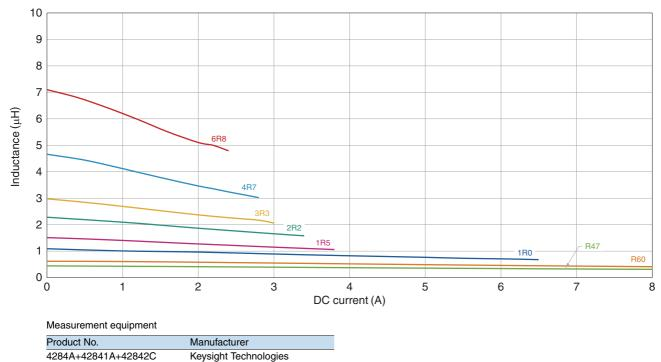
SPM5010-LR type

L FREQUENCY CHARACTERISTICS



Measurement equipment				
Product No.	Manufacturer			
4294A	Keysight Technologies			
* Equivalent measurement equipment may be used.				

■ INDUCTANCE VS. DC BIAS CHARACTERISTICS

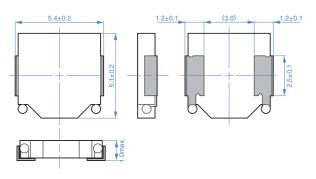


* Equivalent measurement equipment may be used.

A Please be sure to request delivery specifications that provide further details on the features and specifications of the products for proper and safe use. (2/4) Please note that the contents may change without any prior notice due to reasons such as upgrading.

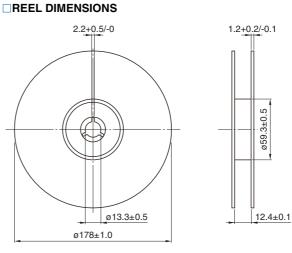
SPM5010-LR type

SHAPE & DIMENSIONS



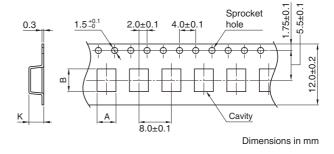
Dimensions in mm

PACKAGING STYLE



Dimensions in mm

TAPE DIMENSIONS



Туре	А	В	K
SPM5010-LR	5.4	5.7	1.5

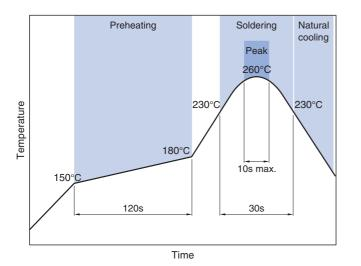
PACKAGE QUANTITY

Deeleage guestitu	1000 pag/roal
Package quantity	1000 pcs/reel

TEMPERATURE RANGE, INDIVIDUAL WEIGHT

	Operating temperature range*	Storage temperature range**	Individual weight
	–40 to +125 °C	–40 to +125 °C	0.11 g
*	* Operating temperature range includes self-temperature rise		

* Operating temperature range includes self-temperature rise.
** The storage temperature range is for after the assembly.

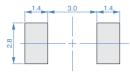


Please be sure to request delivery specifications that provide further details on the features and specifications of the products for proper and safe use.
(3/4)
Please note that the contents may change without any prior notice due to reasons such as upgrading.
20210419

inductor_commercial_power_spm5010-lr_en.

RECOMMENDED REFLOW PROFILE

RECOMMENDED LAND PATTERN



Dimensions in mm

REMINDERS FOR USING THESE PRODUCTS

Before using these products, be sure to request the delivery specifications.

SAFETY REMINDERS

Please pay sufficient attention to the warnings for safe designing when using this products.

▲ REMINDERS ○ The storage period is within 12 months. Be sure to follow the storage conditions (temperature: 5 to 40°C, humidity: 10 to 75% RH or less). If the storage period elapses, the soldering of the terminal electrodes may deteriorate. O Do not use or store in locations where there are conditions such as gas corrosion (salt, acid, alkali, etc.). Before soldering, be sure to preheat components. The preheating temperature should be set so that the temperature difference between the solder temperature and chip temperature does not exceed 150°C. O Soldering corrections after mounting should be within the range of the conditions determined in the specifications. If overheated, a short circuit, performance deterioration, or lifespan shortening may occur. O When embedding a printed circuit board where a chip is mounted to a set, be sure that residual stress is not given to the chip due to the overall distortion of the printed circuit board and partial distortion such as at screw tightening portions. ○ Self heating (temperature increase) occurs when the power is turned ON, so the tolerance should be sufficient for the set thermal design. Carefully lay out the coil for the circuit board design of the non-magnetic shield type. A malfunction may occur due to magnetic interference. ○ Use a wrist band to discharge static electricity in your body through the grounding wire. O Do not expose the products to magnets or magnetic fields. O Do not use for a purpose outside of the contents regulated in the delivery specifications. O The products listed on this catalog are intended for use in general electronic equipment (AV equipment, telecommunications equipment, home appliances, amusement equipment, computer equipment, personal equipment, office equipment, measurement equipment, industrial robots) under a normal operation and use condition. The products are not designed or warranted to meet the requirements of the applications listed below, whose performance and/or quality require a more stringent level of safety or reliability, or whose failure, malfunction or trouble could cause serious damage to society, person or property. If you intend to use the products in the applications listed below or if you have special requirements exceeding the range or conditions set forth in the each catalog, please contact us. (1) Aerospace/aviation equipment (8) Public information-processing equipment (2) Transportation equipment (cars, electric trains, ships, etc.) (9) Military equipment (3) Medical equipment (10) Electric heating apparatus, burning equipment (4) Power-generation control equipment (11) Disaster prevention/crime prevention equipment (12) Safety equipment (5) Atomic energy-related equipment (6) Seabed equipment (13) Other applications that are not considered general-purpose (7) Transportation control equipment applications When designing your equipment even for general-purpose applications, you are kindly requested to take into consideration securing protection circuit/device or providing backup circuits in your equipment.

A Please be sure to request delivery specifications that provide further details on the features and specifications of the products for proper and safe use. (4/4) Please note that the contents may change without any prior notice due to reasons such as upgrading.