

https://emea.tdk-lambda.com/cfe https://product.tdk.com/en/power/cfe













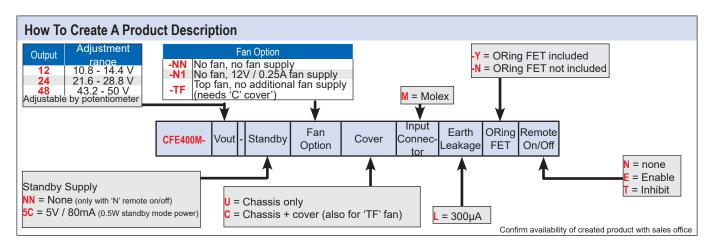
# 300W convection / 400W fan cooled, AC-DC power supply

Features	Benefits
Convection cooled	Silent operation
Reinforced isolation	Simplifies equipment design
Full digital control	Improves Product Performance
ErP and Climate Savers Gold level	Minimises heat in system
5 year warranty	Low cost of ownership



Input					
Input Voltage	85-264Vac (100-240Vac nominal)	Input Frequency	47 - 63Hz (440Hz with reduced PFC - consult sales office)		
Input Harmonics	EN61000-3-2 compliant		<25A at 25°C and 230Vac (cold start)		
Input Fuse	Dual fuses (Live + Neutral) Fast acting (not user accessible)	Inrush Current	(meets EN61000-3-3).		
140μA at 120Vac (60Hz), 280μA max at 240Vac (60Hz)  Earth Leakage Current  Worst case leakage current is less than 300μA at 240Vac, 63Hz (normal condition, 0.5mA Single Fault Condition)  Touch Current is <100μA NC, <500μA SFC at 264Vac, 60Hz					

Qu	Quick Selector (Standard models). Additional variants available - see below							
	Output Convection cooled units / units without fan Units with top fan							
Volts	Current	U-Chassis		Cover + Chassis		Cover + Chassis		
VOILS	(fan/conv)	Description	Order Code	Description	Order Code	Description	Order Code	
12V	33.3A / 25A	CFE400M-12-5C-N1UML-NT	U7Y0032	CFE400M-12-5C-N1CML-NT	U7Y0087	CFE400M-12-5C-TFCML-NT	U7Y0098	
24V	16.7A / 12.5A	CFE400M-24-5C-N1UML-NT	U7Y0054	CFE400M-24-5C-N1CML-NT	U7Y0101	CFE400M-24-5C-TFCML-NT	U7Y0112	
48V	8.3A / 6.25A	CFE400M-48-5C-N1UML-NT	U7Y0123	CFE400M-48-5C-N1CML-NT	U7Y0134	CFE400M-48-5C-TFCML-NT	U7Y0145	



Isolation				
Input to Output	Reinforced	2 x MOPPs (3rd edition 606 4kVac, 5.7kVdc type tested	,	√dc), production tested to 4.3kVdc.
Input to Earth	Basic	1.5kVac, 2.3kVdc	Output to Earth	1.5kVac



Output Specification			
	Fan cooled C	onvection	
Output Power	400W	300W	Continuous (including fan supply) or RMS (including Peak power) See handbook for details.
Peak Power	450W	450W	for 10 seconds. RMS power not to exceed Output Power stated above
Total Regulation	better than	2.25%	Including Line regulation of 0.25% (for 90-264Vac input change), Load regulation of 1% (for 0-100% load change) and thermal regulation of 0.02%/°C (0-50°C)
Ripple & Noise	1%		pk-pk, using EIAJ test method & 20MHz bandwidth
Voltage Setting Accuracy	±1%	)	at 50% load
Turn on Time	1.5s m	nax	at 90 Vac & 100% rated output power
Efficiency	up to 94%		for 48V and 24V (up to 91% for 12V). At 230Vac, 75% load
Hold up	13ms		minimum at 100% of 400W load
Min Load	None	е	
Transient Response	<5%	Ď	of set voltage for 50% of 300W load change (in 500µs within the range 25 - 100% load)
Recovery	2ms m	nax	for recovery to 2% of set voltage
Short circuit protection	Yes		Auto recovery after removal of short circuit
Over Temperature protection	Yes		Primary - auto recovers, secondary - cycle power to restart
Over Voltage Protection	Yes		Latching, need to cycle ac to restart unit.
Fan supply	12V / 0.	25A	Depending on 'Fan Option' selected. See 'how to create a product description' for details
Parallel connection	Possik	ole	For N+1 redundancy with ORing FET option.  To increase output power requires optional droop share (contact sales office for details)

Global Signals	
Remote on/off	Enable - TTL logic level low (relative to Standby 0V) enables channel 1 and fan supply Inhibit - TTL logic level low (relative to Standby 0V) inhibits channel 1 and fan supply
Standby Supply	5V / 80mA isolated supply, not affected by remote on/off.
Power Good	Logic high indicates ac supply is good and Ch1 is within regulation. Not available on units with no standby supply.
ORing FET	Allows redundant connection of power supplies with no additional/external diodes required.

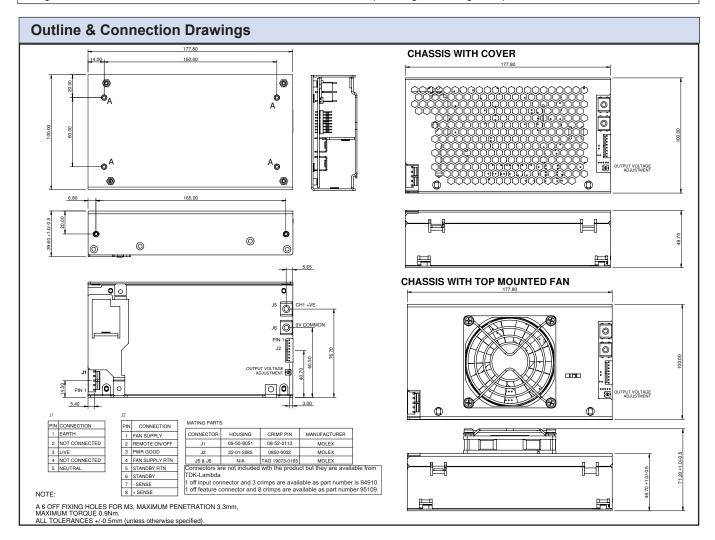
Environment		
Temperature	See derating chart. Fan cooled is with 1.5m/s air blown fro -40°C to 70°C storage (max 12 months). Fan cooling required if the unit is mounted with no free air circulation above (see handbook for mounting details)	m input to output (approximately 12CFM)  450W 400W —Fan cooled 350W
Low Temp Startup	-20°C	300W ——Convection cooled
Humidity	5 - 95% RH non condensing	— Convection cooled
Shock	±3 x 30g shocks in each plane, total 18 shocks 30g shock = 11ms (+/-0.5msec), half sine Conforms to EN60068-2-27, EN60068-2-47, IEC68-2-27, IEC68-2-47, JIS C0041-1987. Conforms to MIL-STD-810E/F, Method 516.5, Pro I, IV, VI	150W 100W 50W
Vibration	Single axis 10 - 500 Hz at 2 <i>g</i> (sweep and endurance at resonance) in all 3 planes Conforms to EN60068-2-6, IEC68-2-6 Conforms to MIL-STD-810E, Method 514.4, Pro I, Cat 1,9	OW
Altitude	Medical approval = -200 to 5000 metres operational (-200 Non medical approval = -200 to 5000 metres operational -200 to 5000m storage/transportation	to 3000m for 2nd edition 60601)
Pollution	Degree 2, Material group IIIb	

Emissions EN61000-6-3:2007, EN60601-1-2:2007				
Radiated Electric Field	EN55011, EN55032	(as per CISPR.11/22) Class B, FCC47 part 15 subpart B see application note for details		
Conducted Emissions	EN55011, EN55032	(as per CISPR.11/22) Class B, FCC47 part 15 subpart B		
Conducted Harmonics	EN61000-3-2	Class A		
Flicker	EN61000-3-3	Compliant - d <sub>max</sub> only		

# **TDK·Lambda**

Immunity EN61000-6-2:2005				Criteria
Electrostatic Discharge	EN61000-4-2	Level 4	Level 3 for Fan supply Not applicable to open frame units	Α
Electromagnetic Field	EN61000-4-3	Level 3		Α
Fast / Burst Transient	EN61000-4-4	Level 4		Α
Surge Immunity	EN61000-4-5	Level 3		Α
Conducted RF Immunity	EN61000-4-6	Level 3		Α
Power Frequency Magnetic Field	EN61000-4-8	Level 3		Α
Voltage Dips, Variations, Interruptions	EN61000-4-11	Class 3	Criteria B for 5 sec interruption Criteria B for 1 cycle interruption Criteria B for dip to 40% for 5 cycles below 154Vac (300W convection) or 176Vac (400W forced air cooled)	Α
Ring Wave	EN61000-4-12	Level 3		А
Voltage Fluctuations	EN61000-4-14	Class 3		Α

Approvals / Accreditations				
IEC/EN 62368-1, UL62368-1 / CSA 22.2 No 62368-1	File E135494			
IEC/EN 60950-1, UL60950-1 / CSA 22.2 No 60950-1	File E135494			
IEC/EN 60601-1, UL/CSA 60601-1, ANSI/AAMI ES60601-1 CAN/CSA-C22.2 No 60601-1-08	File E349607			
IEC/EN 61010-1 (designed to meet)				
CE Mark (EN62368-1)	Low Voltage Directive (LVD), electromagnetic compatibility (EMC) and Restriction of Hazardous Substances (RoHS)			
CB certificate and Report available on request	Please check with technical sales for status of approvals			
Designed and manufactured under the control of ISO9001 and ISO13485 (including risk management).				







#### **TDK-Lambda France SAS**

Tel: +33 1 60 12 71 65 france@fr.tdk-lambda.com www.emea.lambda.tdk.com/fr



#### **Italy Sales Office**

Tel: +39 02 61 29 38 63 info.italia@it.tdk-lambda.com www.emea.lambda.tdk.com/it



#### Netherlands

info@nl.tdk-lambda.com www.emea.lambda.tdk.com/nl



## TDK-Lambda Germany GmbH

Tel: +49 7841 666 0 info.germany@de.tdk-lambda.com www.emea.lambda.tdk.com/de



#### **Austria Sales Office**

Tel: +43 2256 655 84 info@at.tdk-lambda.com www.emea.lambda.tdk.com/at



# **Switzerland Sales Office**

Tel: +41 44 850 53 53 info@ch.tdk-lambda.com www.emea.lambda.tdk.com/ch



# **Nordic Sales Office**

Tel: +45 8853 8086 info@dk.tdk-lambda.com www.emea.lambda.tdk.com/dk



#### TDK-Lambda UK Ltd.

Tel: +44 (0) 12 71 85 66 66 powersolutions@uk.tdk-lambda.com www.emea.lambda.tdk.com/uk



#### TDK-Lambda Ltd.

Tel: +9 723 902 4333 info@tdk-lambda.co.il www.emea.lambda.tdk.com/il



# C.I.S.

#### **Commercial Support:**

Tel: +7 (495) 665 2627

#### **Technical Support:**

Tel: +7 (812) 658 0463 info@tdk-lambda.ru www.emea.lambda.tdk.com/ru



#### **TDK-Lambda Americas**

Tel: +1 800-LAMBDA-4 or 1-800-526-2324 powersolutions@us.tdk-lambda.com www.us.lambda.tdk.com



#### TDK Electronics do Brasil Ltda

Tel: +55 11 3289-9599 sales.br@tdk-electronics.tdk.com www.tdk-electronics.tdk.com/en



#### **TDK-Lambda Corporation**

Tel: +81-3-6778-1113 www.jp.lambda.tdk.com



### TDK-Lambda (China) Electronics Co. Ltd.

Tel: +86 21 6485-0777 powersolutions@cn.tdk-lambda.com www.lambda.tdk.com.cn



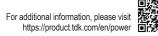
#### TDK-Lambda Singapore Pte Ltd.

Tel: +65 6251 7211 tls.mkt@sg.tdk-lambda.com www.sg.lambda.tdk.com



#### **TDK India Private Limited, Power Supply Division**

Tel: +91 80 4039-0660 mathew.philip@in.tdk-lambda.com www.sg.lambda.tdk.com



Errors and omissions excepted

4