

November 2015

## **Multilayer Diplexer**

For 704-960MHz / 1710-2690MHz

# DPX162690DT-8022B2

1.6x0.8mm [EIA 0603]\*

\* Dimensions Code JIS[EIA]

### **Multilayer Diplexer**

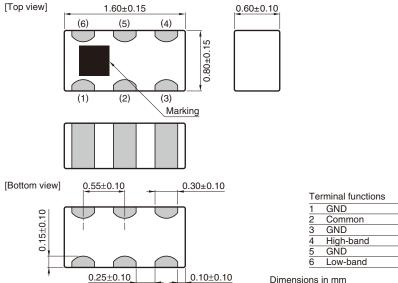
**Conformity to RoHS Directive** 

**公TDK** 

For 704-960MHz / 1710-2690MHz

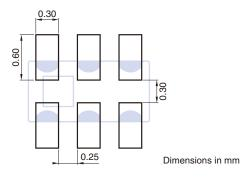
# **DPX162690DT-8022B2**

#### SHAPES AND DIMENSIONS



Terminal functions			
1	GND		
2	Common		
3	GND		
4	High-band		
5	GND		
6	Low-band		

#### RECOMMENDED LAND PATTERN



O RoHS Directive Compliant Product: See the following for more details related to RoHS Directive compliant products. http://product.tdk.com/en/environment/rohs/

<sup>•</sup> All specifications are subject to change without notice.

<sup>•</sup> Before using these products, be sure to request the delivery specifications.

### DPX162690DT-8022B2

### ELECTRICAL CHARACTERISTICS

#### LOW-BAND

Item	Frequency Range (MHz)	Min.	Тур.	Max.
Insertion Loss (dB)	704 to 960	—	0.36	0.5
Insertion Loss (dB)	704 to 960	—	—	0.65 (–40 to +85°C)
Return Loss (dB)	704 to 960	13.98	18.2	_
Attonuction (dP)	1710 to 2170	15	21.0	_
Attenuation (dB)	2170 to 2690	10	15.9	_
Characteristic Impedance (Ω)			50 (Nominal)	

• Ta: +25±5°C

#### **HIGH-BAND**

Item	Frequency Range (MHz)	Min.	Тур.	Max.
	1710 to 1800	_	0.52	0.70
	1800 to 1990	_	0.38	0.60
	1990 to 2170	_	0.38	0.55
Insertion Loss (dB)	2170 to 2690	_	0.95	1.40
Insention Loss (dB)	1710 to 1800	—	—	0.90 (-40 to +85°C)
	1800 to 1990			0.75 (-40 to +85°C)
	1990 to 2170			0.65 (-40 to +85°C)
	2170 to 2690	—	—	1.60 (–40 to +85°C)
Doturn Loop (dB)	1710 to 2170	11.73	17.0	—
Return Loss (dB)	2170 to 2690	6.49	8.9	—
Attenuation (dB)	704 to 960	20	24.5	—
Characteristic Impedance (Ω)			50 (Nominal)	

• Ta: +25±5°C

#### **TEMPERATURE RANGE**

Operating temperature	Storage temperature
(° <b>C</b> )	(°C)
-40 to +85	-40 to +85

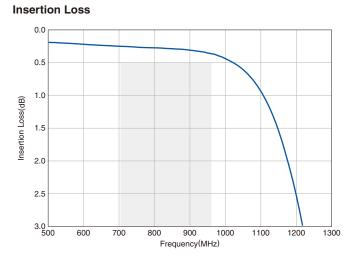
• All specifications are subject to change without notice.

<sup>•</sup> Before using these products, be sure to request the delivery specifications.

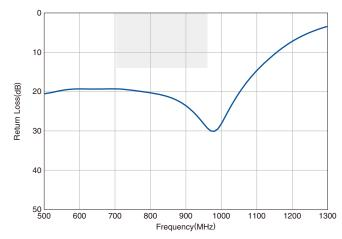
### DPX162690DT-8022B2

#### FREQUENCY CHARACTERISTICS

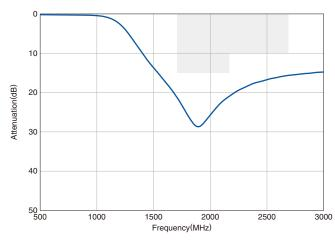
#### LOW-BAND

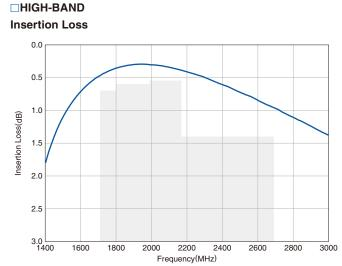


**Return Loss** 

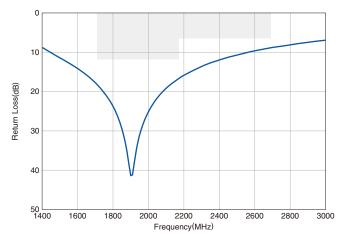


Attenuation

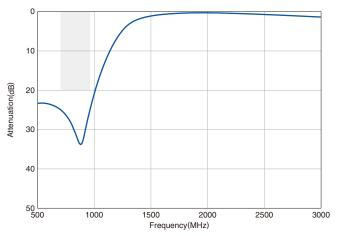




**Return Loss** 



Attenuation



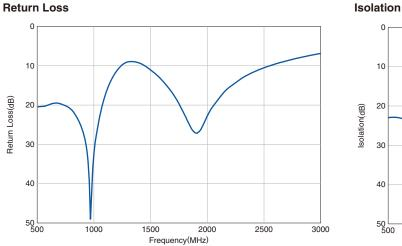
• All specifications are subject to change without notice.

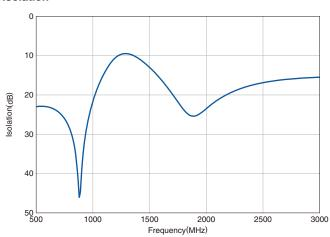
• Before using these products, be sure to request the delivery specifications.

### DPX162690DT-8022B2

### FREQUENCY CHARACTERISTICS





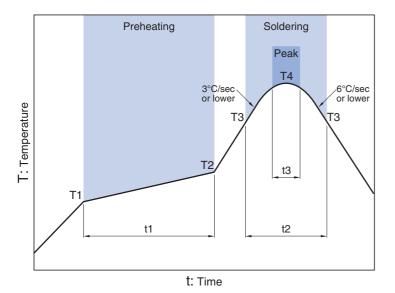


• All specifications are subject to change without notice.

• Before using these products, be sure to request the delivery specifications.

### **⊗TDK**

#### RECOMMENDED REFLOW PROFILE



Soldering Preheating Critical zone (T3 to T4) Peak Temp. Time Temp. Time Temp. Time T1 T2 **T**4 t3\* t1 ТЗ t2 150°C 200°C 60 to 120sec 217°C 60 to 120sec 240 to 260°C 30sec max.

 $^{\ast}$  t3 : Time within 5°C of actual peak temperature

The maximum number of reflow is 3.

All specifications are subject to change without notice.Before using these products, be sure to request the delivery specifications.

### **REMINDERS FOR USING THESE PRODUCTS**

Before using these products, be sure to request the delivery specifications.

### SAFETY REMINDERS

Please pay sufficient attention to the warnings for safe designing when using these products.

### ▲ REMINDERS

The products listed on this catalog are intended for use in general electronic equipment (AV equipment, telecommunications equipment, home appliances, amusement equipment, computer equipment, personal equipment, office equipment, measurement equipment, industrial robots) under a normal operation and use condition.

The products are not designed or warranted to meet the requirements of the applications listed below, whose performance and/or quality require a more stringent level of safety or reliability, or whose failure, malfunction or trouble could cause serious damage to society, person or property.

Please understand that we are not responsible for any damage or liability caused by use of the products in any of the applications below or for any other use exceeding the range or conditions set forth in this catalog.

- (1) Aerospace/Aviation equipment
- (2) Transportation equipment (cars, electric trains, ships, etc.)
- (3) Medical equipment
- (4) Power-generation control equipment
- (5) Atomic energy-related equipment
- (6) Seabed equipment
- (7) Transportation control equipment

- (8) Public information-processing equipment
- (9) Military equipment
- (10) Electric heating apparatus, burning equipment
- (11) Disaster prevention/crime prevention equipment
- (12) Safety equipment
- (13) Other applications that are not considered general-purpose applications

When using this product in general-purpose applications, you are kindly requested to take into consideration securing protection circuit/ equipment or providing backup circuits, etc., to ensure higher safety.

• All specifications are subject to change without notice.

<sup>•</sup> Before using these products, be sure to request the delivery specifications.