



SCHOTTKY BARRIER DIODE

Product Summary (@TA = +25°C)

Name	V _{RRM} (V)	I _O (A)	V _F Max (V)	I _R Max (μΑ)
SD103AW	40	0.2	0.60	5.0µA@30V
SD103BW	30	0.2	0.60	5.0µA@20V
SD103CW	20	0.2	0.60	5.0µA@10V

Description

These are 0.2A, 20V/30V/40V Schottky rectifiers packaged in SOD123 package.

Applications

Providing low V_F and low reserve leakage, this device is ideal for use in general rectification applications such as:

- Low voltage rectifications
- High-efficiency DC-DC conversions
- · Switch mode power supplies
- · Inverse polarity protections

Features and Benefits

- Low Forward Voltage Drop (VF)
- Better Efficiency and Cooler Operation
- Guard Ring Construction for Transient Protection
- Totally Lead-Free & Fully RoHS Compliant (Notes 1 & 2)
- Halogen and Antimony Free. "Green" Device (Note 3)
- For automotive applications requiring specific change control (i.e. parts qualified to AEC-Q100/101/104/200, PPAP capable, and manufactured in IATF 16949 certified facilities), please <u>contact us</u> or your local Diodes representative.

https://www.diodes.com/quality/product-definitions/

Mechanical Data

- Package: SOD123
- Package Material: Molded Plastic. UL Flammability Classification Rating 94V-0
- Moisture Sensitivity: Level 1 per J-STD-020
- Terminals: Matte Tin Finish Annealed over Alloy 42 Leadframe.
 Solderable per MIL-STD-202, Method 208 (§3)
- Polarity: Cathode Band
- Weight: 0.01 grams (Approximate)

SOD123



Top View

Ordering Information (Note 4)

Part Number	Package	Packing		
Fait Number	Fackage	Qty.	Carrier	
SD103AW-7-F	SOD123	3000	Tape and Reel	
SD103BW-7-F	SOD123	3000	Tape and Reel	
SD103CW-7-F	SOD123	3000	Tape and Reel	
SD103CW-13-F	SOD123	10,000	Tape and Reel	

Notes:

- 1. No purposely added lead. Fully EU Directive 2002/95/EC (RoHS), 2011/65/EU (RoHS 2) & 2015/863/EU (RoHS 3) compliant.
- See https://www.diodes.com/quality/lead-free/ for more information about Diodes Incorporated's definitions of Halogen- and Antimony-free, "Green" and Lead-free.
- 3. Halogen- and Antimony-free "Green" products are defined as those which contain <900ppm bromine, <900ppm chlorine (<1500ppm total Br + Cl) and <1000ppm antimony compounds.
- 4. For packaging details, go to our website at https://www.diodes.com/design/support/packaging/diodes-packaging/.



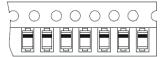
Marking Information



Bar Denotes Cathode Pin

XX = Product Type Marking Code S4 = SD103AW S5 or S4 = SD103BW S6 or S5 or S4 = SD103CW

YM & $\overline{Y}M$ = Date Code Marking Y& \overline{Y} = Year (ex: J = 2022) M = Month (ex: 9 = September)



Date Code Kev

Year	2003		2022	2023	2024	2025	2026	2027	2028	2029	2030	2031
Code	Р		J	K	L	М	N	0	Р	R	S	T
Month	Jan	Feb	Mar	Apr	May	Jun	Jul	Aug	Sep	Oct	Nov	Dec

Maximum Ratings (@ $TA = +25^{\circ}C$, unless otherwise specified.)

Characteristic	Symbol	SD103AW	SD103BW	SD103CW	Unit
Peak Repetitive Reverse Voltage Working Peak Reverse Voltage DC Blocking Voltage	Vrrm Vrwm Vr	40	30	20	V
RMS Reverse Voltage	VR(RMS)	28	21	14	V
Forward Continuous Current (Note 5)	I _{FM}		350		mA
Non-Repetitive Peak Forward Surge Current @ t ≤ 1.0s	IFSM		1.5		Α

Thermal Characteristics

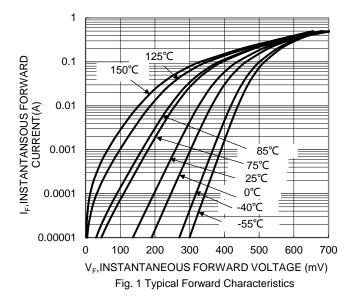
Characteristic	Symbol	Value	Unit
Power Dissipation (Note 5)	PD	367	mW
Typical Thermal Resistance Junction to Ambient (Note 5)	$R_{\theta JA}$	340	°C/W
Operating and Storage Temperature Range	T _J , T _{STG}	-55 to +150	°C

Electrical Characteristics (@TA = +25°C, unless otherwise specified.)

Characteristic		Symbol	Min	Тур	Max	Unit	Test Condition
Reverse Breakdown Voltage (Note 6)	SD103AW SD103BW SD103CW	V _{(BR)R}	40 30 20		1	V	I _R = 100μA
Forward Voltage Drop		VFM	١	١	0.37 0.60	V	I _F = 20mA I _F = 200mA
Peak Reverse Current (Note 6)	SD103AW SD103BW SD103CW	I _{RM}			5.0	μА	V _R = 30V V _R = 20V V _R = 10V
Total Capacitance		Ст	_	28	_	pF	$V_R = 0V$, $f = 1.0MHz$
Reverse Recovery Time		t _{RR}	_	10	_	ns	$I_F = I_R = 200 \text{mA},$ $I_{RR} = 0.1 \text{ x } I_R, R_L = 100 \Omega$

5. Part mounted on FR-4 board with recommended pad layout, which can be found on our website at http://www.diodes.com/package-outlines.html.
6. Short duration test pulse used to minimize self-heating effect. Notes:





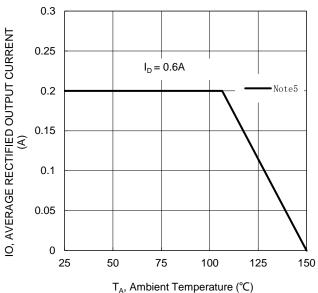
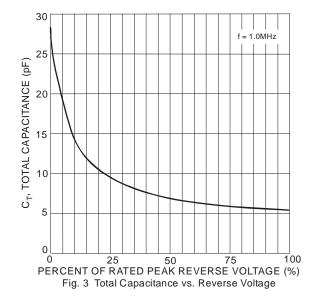


Fig 4. DC Forward Current Derating

10000 150°C IR, INSTANTANSOUS REVERSE CURRENT(µA) 1000 125℃ 100 10 75°C ≣ 1 25°C 0.1 0°C 0.01 -40°C 0.001 0 10 20 30 40

 V_R , INSTANTANEOUS REVERSE VOLTAGE (V) Fig. 2 Typical Reverse Characteristics

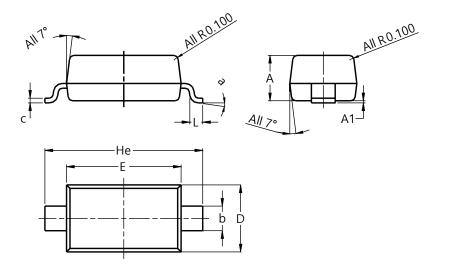




Package Outline Dimensions

Please see http://www.diodes.com/package-outlines.html for the latest version.

SOD123

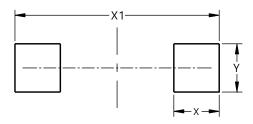


SOD123							
Dim	Min	Max	Тур				
Α	1.00	1.35	1.05				
A1	0.00	0.10	0.05				
b	0.52	0.62	0.57				
С	0.10	0.15	0.11				
D	1.40	1.70	1.55				
Е	2.55	2.85	2.65				
He	3.55	3.85	3.65				
L	0.25	0.40	0.30				
а	00	8°					
All [Dimens	ions in	mm				

Suggested Pad Layout

 $\label{prop:lease} Please see \ http://www.diodes.com/package-outlines.html for the \ latest \ version.$

SOD123



Dimensions	Value (in mm)
Х	0.900
X1	4.050
Y	0.950



IMPORTANT NOTICE

- 1. DIODES INCORPORATED (Diodes) AND ITS SUBSIDIARIES MAKE NO WARRANTY OF ANY KIND, EXPRESS OR IMPLIED, WITH REGARDS TO ANY INFORMATION CONTAINED IN THIS DOCUMENT, INCLUDING, BUT NOT LIMITED TO, THE IMPLIED WARRANTIES OF MERCHANTABILITY, FITNESS FOR A PARTICULAR PURPOSE OR NON-INFRINGEMENT OF THIRD PARTY INTELLECTUAL PROPERTY RIGHTS (AND THEIR EQUIVALENTS UNDER THE LAWS OF ANY JURISDICTION).
- 2. The Information contained herein is for informational purpose only and is provided only to illustrate the operation of Diodes' products described herein and application examples. Diodes does not assume any liability arising out of the application or use of this document or any product described herein. This document is intended for skilled and technically trained engineering customers and users who design with Diodes' products. Diodes' products may be used to facilitate safety-related applications; however, in all instances customers and users are responsible for (a) selecting the appropriate Diodes products for their applications, (b) evaluating the suitability of Diodes' products for their intended applications, (c) ensuring their applications, which incorporate Diodes' products, comply the applicable legal and regulatory requirements as well as safety and functional-safety related standards, and (d) ensuring they design with appropriate safeguards (including testing, validation, quality control techniques, redundancy, malfunction prevention, and appropriate treatment for aging degradation) to minimize the risks associated with their applications.
- 3. Diodes assumes no liability for any application-related information, support, assistance or feedback that may be provided by Diodes from time to time. Any customer or user of this document or products described herein will assume all risks and liabilities associated with such use, and will hold Diodes and all companies whose products are represented herein or on Diodes' websites, harmless against all damages and liabilities.
- 4. Products described herein may be covered by one or more United States, international or foreign patents and pending patent applications. Product names and markings noted herein may also be covered by one or more United States, international or foreign trademarks and trademark applications. Diodes does not convey any license under any of its intellectual property rights or the rights of any third parties (including third parties whose products and services may be described in this document or on Diodes' website) under this document.
- 5. Diodes' products are provided subject to Diodes' Standard Terms and Conditions of Sale (https://www.diodes.com/about/company/terms-and-conditions/terms-and-conditions-of-sales/) or other applicable terms. This document does not alter or expand the applicable warranties provided by Diodes. Diodes does not warrant or accept any liability whatsoever in respect of any products purchased through unauthorized sales channel.
- 6. Diodes' products and technology may not be used for or incorporated into any products or systems whose manufacture, use or sale is prohibited under any applicable laws and regulations. Should customers or users use Diodes' products in contravention of any applicable laws or regulations, or for any unintended or unauthorized application, customers and users will (a) be solely responsible for any damages, losses or penalties arising in connection therewith or as a result thereof, and (b) indemnify and hold Diodes and its representatives and agents harmless against any and all claims, damages, expenses, and attorney fees arising out of, directly or indirectly, any claim relating to any noncompliance with the applicable laws and regulations, as well as any unintended or unauthorized application.
- 7. While efforts have been made to ensure the information contained in this document is accurate, complete and current, it may contain technical inaccuracies, omissions and typographical errors. Diodes does not warrant that information contained in this document is error-free and Diodes is under no obligation to update or otherwise correct this information. Notwithstanding the foregoing, Diodes reserves the right to make modifications, enhancements, improvements, corrections or other changes without further notice to this document and any product described herein. This document is written in English but may be translated into multiple languages for reference. Only the English version of this document is the final and determinative format released by Diodes.
- 8. Any unauthorized copying, modification, distribution, transmission, display or other use of this document (or any portion hereof) is prohibited. Diodes assumes no responsibility for any losses incurred by the customers or users or any third parties arising from any such unauthorized use.
- 9. This Notice may be periodically updated with the most recent version available at https://www.diodes.com/about/company/terms-and-conditions/important-notice

DIODES is a trademark of Diodes Incorporated in the United States and other countries. The Diodes logo is a registered trademark of Diodes Incorporated in the United States and other countries. © 2022 Diodes Incorporated. All Rights Reserved.

www.diodes.com