



SPECIFICATION FOR APPROVAL

CUSTOMER	
NOMINAL FREQUENCY	39.000000 MHz
PRODUCT TYPE	TYPE FL 3.2x2.5 SEAM SEALED CRYSTAL
SPEC. NO. (P/N)	FL3900004
CUSTOMER P/N	
ISSUE DATE	January 19, 2018
VERSION	C

APPROVED	PREPARED	QA
Brenda	Kelly	Dong Jang

Diodes Incorporated

No.2, Ziqiang 5th Rd., Zhongli Industrial Park, Zhongli Dist., Taoyuan City 32063, Taiwan (R.O.C.)

TEL: 886-3-451-8888 FAX: 886-3-461-3865 https://www.diodes.com

- *Pb-free
- *RoHS Compliant
- *HF-Halogen Free
- *REACH Compliant

E0-R-4-014 Rev. F

FL3900004

VER. C 19-Jan-18

VERSION HISTORY

Version No.	Version Date	Description	Notes
А	Oct.2,2008	Initial Release	
В	Jan.5,2011	Revised Format	
С	Jan.19,2018	Updated logo	

FL3900004

VER. C 19-Jan-18

ELECTRICAL SPECIFICATIONS

Item	Symbol	Specifications	Units	Notes
Nominal Frequency	Fn	39.000000	MHz	
Mode of Oscillation	МО	AT Cut-Fundamental		
Calibration Load Capacitance	CL	8	pF	
Calibration Tolerance	FL	±10	ppm	at 25℃±3℃
Operating Temperature Range	TR	-20 to +85	C	
Frequency Stability (Frequency Deviation over the Operating Temperature Range)	F/T	±10	ppm	Reference to the Frequency at 25℃
Operating Drive Level		10	μW	
Equivalent Series Resistance	ESR	40	Ω	Max
Shunt Capacitance	C0	7	pF	Max
Motional Capacitance	C1	30	fF	
Aging at 25℃		±3	ppm	Max, 1st year
Storage Temperature		-55 to +125	C	
Insulation Resistance		500	МΩ	Min

★ This product doesn't include harmful substance that stipulated by SONY SS-00259 Level 1 and S-AT2-001 Level 1 standard. RoHS Compliant (Pb - Free).

FL3900004

VER. C 19-Jan-18

RELIABILITY SPECIFICATIONS

MECHANICAL AND ENVIRONMENTAL RATINGS:

a) FINE LEAK TEST: JESD22-A109 (Condition 1A)

b) GROSS LEAK TEST: JESD22-A109 (Condition C)

c) MOISTURE RESISTANCE: JESD22-A113

d) SHOCK: JESD22-B104 (Condition B)

e) SOLDERABILITY: (RoHS version): J-STD-002

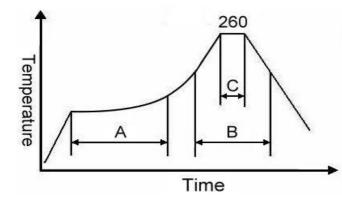
f) VIBRATION: JESD22-B103

g) SOLVENT RESISTANCE: JESD22-B107

h) RESISTANCE TO SOLDERING HEAT (RoHS version): J-STD-020D Table 5.2 Pb free devices (3 cycles max)

SUGGESTED IR REFLOW PROFILE

*As per IPC-JEDEC J-STD-020D



1	V	0	t	e	•
	CO.	-		-	•

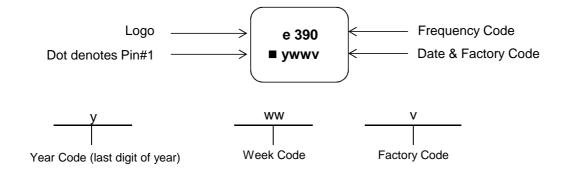
	Stage	Temperature	Time
Α	Preheat	150~200°C	60~120 Sec
В	Primary Heat	217°C	60~150 Sec
С	Peak	260°C	10 Sec

INCORPORAT

FL3900004

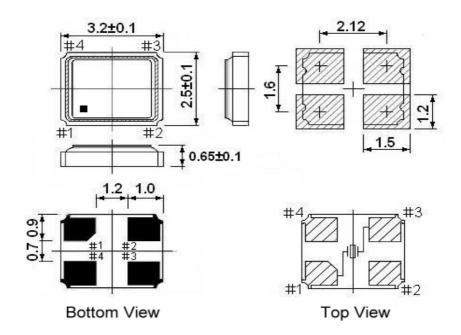
VER. C 19-Jan-18

MARKING



MECHANICAL DRAWINGS (Scale: None. Dimensions are in mm.)

Recommended Land Pattern



** Recommended - Pin 1 & 3 : CRYSTAL Pin 2 & 4 : GND

Notes:

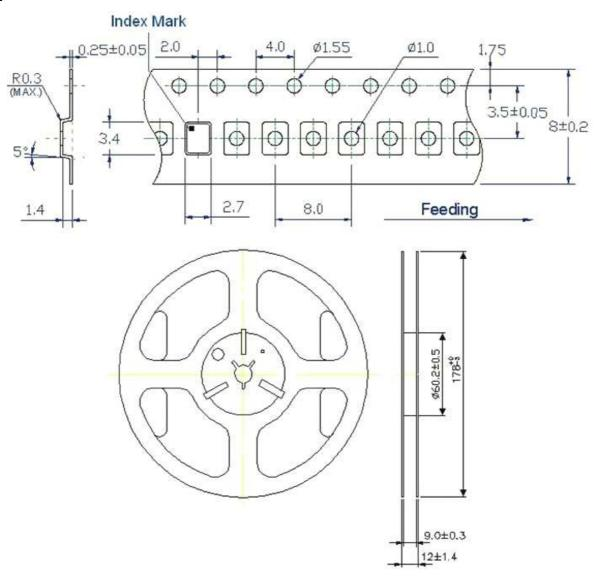
- Package drawings are for reference only, and the appearances of objects may vary.
 Actual packages are based on the real product.
- 2. The marking dot denotes Pin#1.
- 3. The position and shape of the chamfer pin may vary and are based on the real product.

DODES

FL3900004

VER. C 19-Jan-18

Tape & Reel



- 1. 230mm minimum leafer which consist of carrier and/or tape followed by a minimum of 160mm of empty carrier tape sealed with cover tape.
- 2. 160mm minimum trailer of empty carrier tape sealed with cover tape.

