ADH Technology Co., Ltd.

www.adh-tech.com.tw

RF series-- RF Header (Mini Coaxial Connector)

The RF series is designed for high frequency or wireless equipment application



A) Features

- 1. High performance and broad range of frequency from DC to 6GHz.
- 2. Only 2mm mating height maximum. Receptacle size only 3.0mmx3.0mm. Most suitable for low-profile as well as high density design.
- 3. Tape and Reel packaging suitable for SMT and re-flow soldering.
- 4. Jig for connector removal can be easily installed.
- 5. Applications on such as, mobile phone, cordless phone, GRS, PDA, wireless NB, PCI module, measuring equipment and many more.

B) Specification

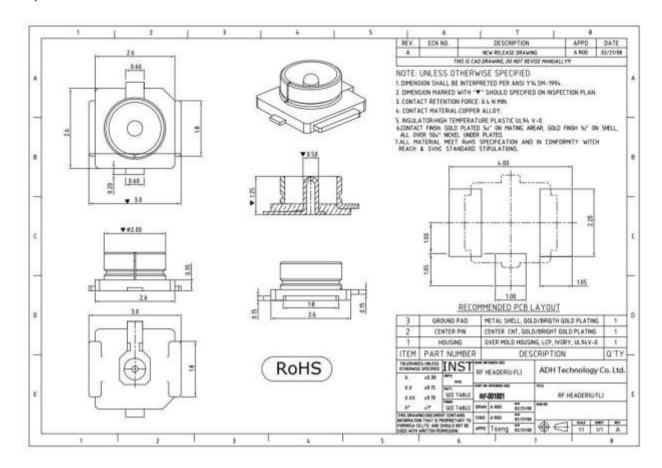
1. Specification sheet of RF Header RF-001001

Rated Voltage	60V rms	
Rated Frequency	0-6GHz	
Temperature rating	-40 to +85°C	
Impedance	50Ω	
Insulation Resistance	500M Ω	
Withstand Voltage	200V rms	
Contact Resistance	Inner resistance: $20m\Omega$ Max.	
	Outer resistance: $10m \Omega$ Max.	
VSWR	1.2 max. 0-3GHz	
	1.3 max. 3-6GHz	
Durability	Inner resistance: $25m\Omega$ Max.	
	Outer resistance: $15m\Omega$ Max.	
Mini. Packing Quantity	5000pcs per Reel	

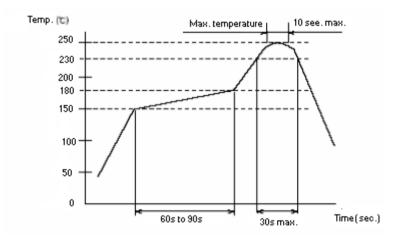
C). Material (RoHS)

1.Inner Electrode C	Copper Alloy	Gold Plated
2.Outer Electrode	Copper Alloy	Gold Plated
3.Insulater	Plastic,	UL94V-0

D) Dimensions



E) Reflow Profile



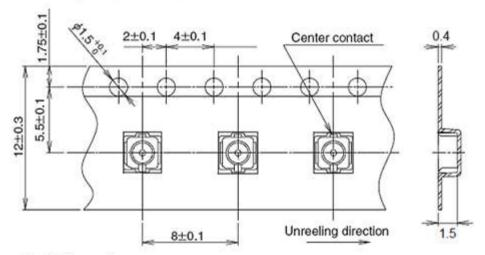
Notice 1.Soldering must be carried out without exceeding the allowable temperature and time as above chart.

2. Mounting temperature profile varies to board size, solder type and solder Thickness.

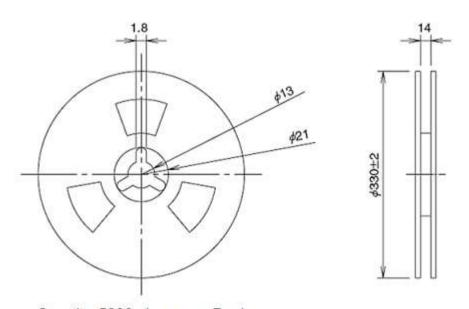
- 3. In case of repeat soldering. The article should be cooling down. or reduce the max. temperature time.
- 4. Do not use hand soldering, or should be according to following condition Pre-heating: 150°C/60-120S, Soldering 350°C (at the tip of soldering iron)/2S
- 5. In case of cleaning soldering terminals and leads of the product should be
 - a) Using Rosin base and without strong acid flux.
 - b) Flux should be completely cleaned from terminal to prevent possible deduce it's performance.
 - 6. Do not use washing this product.

F) Packing

Carrier Tape Dimensions



Reel Dimwnsions



Quantity: 5000 pieces per Reel

G) Storage

Store witch the following conditions

- 1) Temperature at -10°C to +40°C, Humidity at 15% to 85%.
- 2) Within 6 months after receipt.
- 3) If doing so, check the terminal solderability before use.

H) Precaution

- 1) This product is intended to be used for circuit inspection only, If any the other application, Please contact us.
- 2) This product is designed for electrical device in environment specified in above specification table, Following conditions not be used .
 - a) Ambient air containing corrosive, volatile or combustible gas.
 - b) In higher humidity, condensable ambient air or in liquid.
 - c) In higher or lower than rating temperature environments.
 - d) Environments with high concentration of airborne particles
 - e) In direct sunlight.
 - f) Excessive vibration or shock environments.
 - g) Other similar above conditions.
 - h) Contact us before using the product in or under any of above environment conditions.
- 3) For used of this product be sure to put contract area of plug on right position...
- 4) Plug can be classified to two types as below
 - a) Manual check (for engineering) -do not used at production line.
 - b) Automatic check (press down type)—for mass production line.