

S3D03065A S3D03065F S3D03065E S3D03065I

Data Sheet N2362, REV.C S3D03065A/S3D03 RoHS 🗭

S3D03065A/S3D03065F/S3D03065E/S3D03065I 3A 650V SIC POWER SCHOTTKY RECTIFIERS

Description

This 650V 3A diode is high voltage Schottky rectifier that has very low total conduction losses and very stable switching characteristics over temperature extremes. The

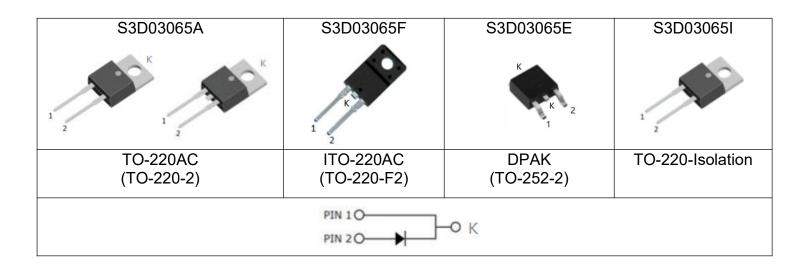
S3D03065A/S3D03065F/S3D03065E/S3D03065I are ideal for energy sensitive, high frequency applications in challenging environments.

Features

- 175°C T_J operation
- Ultra-low switching loss
- Switching speeds independent of operating temperature
- Low total conduction losses
- High forward surge current capability
- High package isolation voltage
- Terminals finish: 100% Pure Tin
- "-A" is an AEC-Q101 qualified device
- Pb Free Device
- All SMC parts are traceable to the wafer lot
- Additional electrical and life testing can be performed upon request

Applications

- Alternative energy inverters
- Power Factor Correction (PFC)
- Free-Wheeling diodes
- Switching supply output rectification
- Reverse polarity protection







RoHS 🗭

Maximum Ratings@T_A=25°C unless otherwise specified

Characteristics	Symbol	Condition	Max.	Units
Peak Repetitive Reverse Voltage Working Peak Reverse Voltage DC Blocking Voltage	V _{RRM} Vrwm Vdc	-	650	V
	I _{F (AV)1}	Tc=25°C	17	А
Average Rectified Forward Current	IF (AV)2	Tc=135°C	8	А
	I _{F (AV)3}	Tc=165°C	3	A
	I _{FRM1}	10ms, Half Sine pulse, Tc=25°C	23	A
Repetitive Peak Forward Surge Current	I _{FRM2}	10ms, Half Sine pulse, Tc=110°C	15	A
	I _{FSM1}	10ms, Half Sine pulse, Tc =25°C	46	A
Peak One Cycle Non-Repetitive Surge Current	I _{FSM2}	10ms, Half Sine pulse, Tc=110°C	32	A
Non-Repetitive Peak Forward Surge Current	I _{F,Max1}	10µs. Pulse, Tc=25℃	390	А
	I _{F,Max2}	10µs. Pulse, Tc=110℃	265	A
	P _{tot1}	Tc =25°C	89	W
Power Dissipation	P _{tot2}	Tc=110°C	39	W
		M3 Screw	1	Nm
TO-220 Mounting Torque		6-32 Screw	8.8	bf-in

Electrical Characteristics@T_A=25°C unless otherwise specified

Characteristics	Symbol	Condition	Тур.	Max.	Units
Forward Voltage Drop*	V _{F1}	@ 3A, Pulse, T _J = 25 °C	1.4	1.7	V
	V _{F2}	@ 3A, Pulse, T _J = 175 °C	1.6	2.0	V
Reverse Current*	I_{R1} $QV_R = rated V_R$ $T_J = 25 °C$		0.03	2	uA
	I _{R2}	@V _R = rated V _R T _J = 175 °C	0.3	20	uA
Junction Capacitance	Ст	V _R =0V, T _J =25℃, f=1MHz	230	-	pF
Reverse Recovery Charge	Qc	I _F = 3A, di/dt = 200A/µs VR = 400 V, TJ =25°C	14.35	-	nC
Capacitance Stored Energy	Ec	VR = 400 V, T _J =25°C	3.51	-	μJ

* Pulse width < 300 $\mu s, \ duty \ cycle < 2\%$



S3D03065A S3D03065F S3D03065E S3D03065I

RoHS 🗭

Thermal-Mechanical Specifications@T_A=25°C unless otherwise specified

Characteristics	Symbol	S3D03065A	S3D03065F	S3D03065E	S3D03065I	Units
Junction Temperature	TJ		-55 to +175			°C
Storage Temperature	T _{stg}	-55 to +175			°C	
Typical Thermal Resistance Junction to Case	$R_{ extsf{ heta}JC}$	1.7	4	1.5	3.3	°C/W

Ordering Information

Device	Package	Shipping
S3D03065A	TO-220AC(TO-220-2)	50pcs / tube
S3D03065F	ITO-220AC(TO-220-F2)	50pcs / tube
S3D03065E	DPAK(TO-252-2)	2500pcs / reel
S3D03065ETR	DPAK(TO-252-2)	2500pcs / reel
S3D03065I	TO-220-Isolation	50pcs / tube
S3D03065A-A	TO-220AC(TO-220-2)	50pcs / tube
S3D03065F-A	ITO-220AC(TO-220-F2)	50pcs / tube
S3D03065E-A	DPAK(TO-252-2)	2500pcs / reel
S3D03065I-A	TO-220-Isolation	50pcs / tube

For information on tape and reel specifications, including part orientation and tape sizes, please refer to our tape and reel packaging specification.



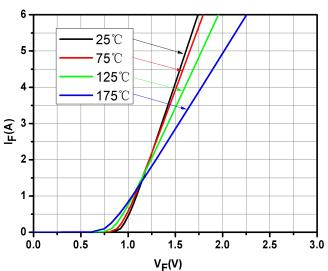


1000

1200

S3D03065A S3D03065F

Ratings and Characteristics Curves



10

8

6.

4

IR(uA)

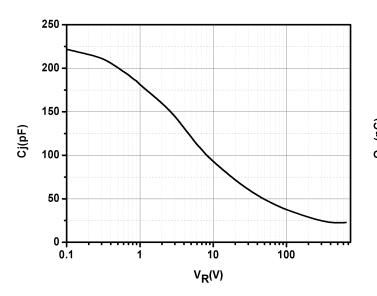
Fig.1-Typical Forward Voltage Characteristics

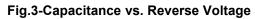


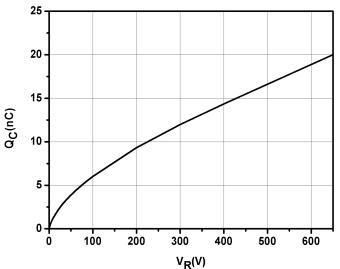
25℃

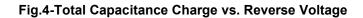
75℃

125℃ 175℃









China - Germany - Korea - Singapore - United States http://www.smc-diodes.com - sales@ smc-diodes.com -





RoHS 🗭

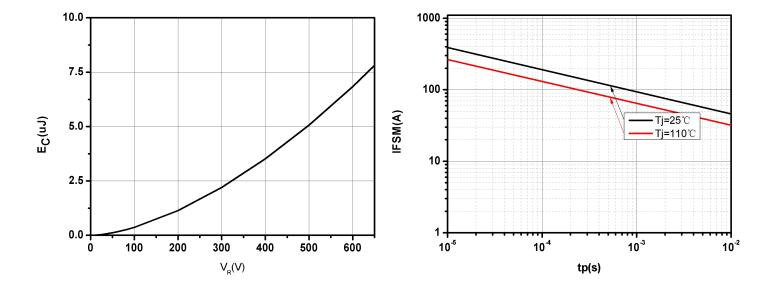


Fig.5-Capacitance Stored Energy

Fig.6-Non-repetitive peak forward surge current versus pulse duration (sinusoidal waveform)

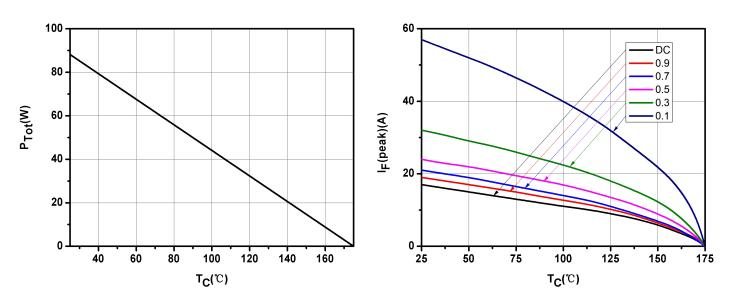


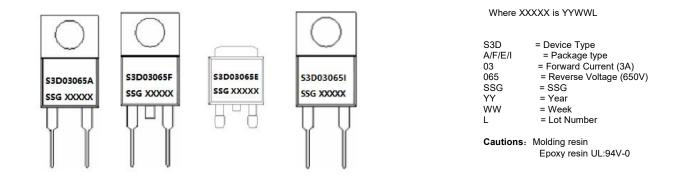
Fig.7-Power Derating

Fig.8-Current Derating

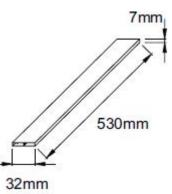
http://www.smc-diodes.com - sales@ smc-diodes.com •



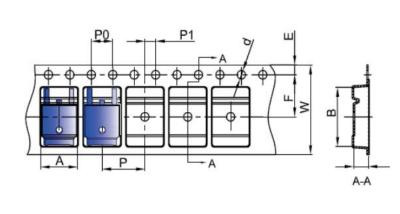
Marking Diagram



Tube Specification(TO-220-2/TO-220-F2/TO-220-Isolation)



Carrier Tape & Reel Specification DPAK(TO-252-2)



SYMBOL	Millimeters			
STWBOL	Min.	Max.		
А	6.80	7.00		
В	10.40	10.60		
С	2.60	2.80		
d	Φ1.45	Φ1.65		
E	1.65	1.85		
F	7.40	7.60		
P0	3.90	4.10		
Р	7.90	8.10		
P1	1.90	2.10		
W	15.90	16.30		

China - Germany - Korea - Singapore - United States
http://www.smc_diodes.com - sales@smc_diodes.com

http://www.smc-diodes.com - sales@ smc-diodes.com •

S3D03065A S3D03065F S3D03065E S3D03065I

RoHS 🗭

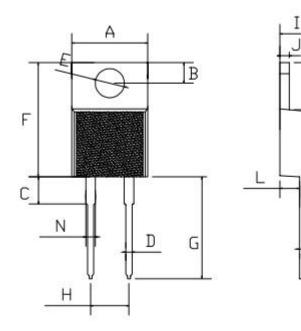


S3D03065F S3D03065E S3D03065I

S3D03065A

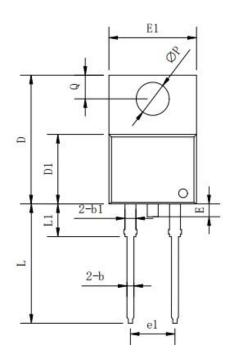


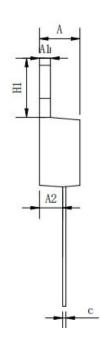
Mechanical Dimensions TO-220-Isolation



Symbol	Dimensions in millimeters			
	Min.	Typical	Max.	
А	9.7	-	10.4	
В	2.5	-	3	
С	3.5	-	3.9	
D	0.7	-	0.92	
E	3.72	-	3.95	
F	14.51	-	15.55	
G	12.95	-	13.9	
Н	4.95	-	5.19	
I	4.38	-	4.65	
J	1.15	-	1.36	
К	5.86	-	6.38	
L	2.35	-	2.85	
М	0.32	-	0.58	
Ν	1.18	-	1.42	

Mechanical Dimensions TO-220AC(TO-220-2)





К

М

Symbol	Dimensions in millimeters			
-	Min.	Typical	Max.	
A	3.56	-	4.83	
A1	0.51	-	1.40	
A2	2.03	-	2.92	
b	0.38	-	1.02	
b1	1.14	-	1.78	
с	0.31	-	0.61	
D	14.22	-	16.51	
D1	8.38	-	9.42	
E	-	-	1.78	
E1	9.65	10.16	10.67	
e1	-	5.08	-	
H1	5.84	-	6.86	
L	12.70	-	14.73	
L1	-	-	6.35	
ΦΡ	-	3.56	-	



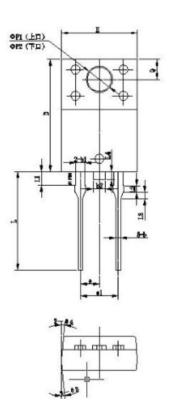
Data Sheet N2362, REV.C

S3D03065A S3D03065F S3D03065E S3D03065I

RoHS 🗭

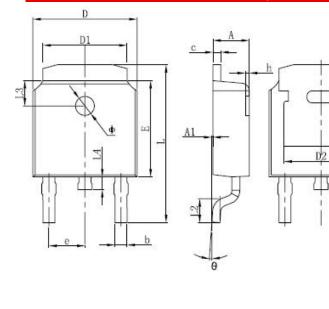
Mechanical Dimensions ITO-220AC(TO-220-2F)

43



Symbol	Dimensions in millimeters			
Symbol	Min.	Typical	Max.	
A	4.30	4.0	4.70	
A1		1.30		
A2	2.80	3.00	3.20	
A3	2.50	2.70	2.90	
b	0.5	0.6	0.75	
b1		1.20		
b2		1.60		
е	0.55	0.6	0.75	
D	14.80	15.00	15.20	
E	8.96	10.14	10.36	
е		2.55		
e1		5.10		
H1	8.50	8.70	8.90	
L	17.70	18.20	18.70	
L1		1.80		
L2		1.00		
L3		0.80		
L4		1.10		
ΦΡ1(上口)	3.30	3.50	3.70	
ΦΡ1(下口)	2.99	3.19	3.39	
Q	2.50	2.70	2.90	
Θ1		5°		
Θ2		4°		
Θ3		10°		
Θ4		5°		
Θ5		5°		

Mechanical Dimensions DPAK(TO-252-2)



SYMBOL	Dimensions in millimeters			
STMBOL	Min.	Тур.	Max.	
Α	2.18	-	2.39	
A1	-	-	0.13	
b	0.64	-	0.89	
С	0.46	-	0.89	
D	6.35	-	6.73	
D1	4.95	-	5.46	
D2	4.32	-	-	
E	5.97	6.1	6.22	
е		2.29BSC		
L	9.4	-	10.41	
L1		2.90 REF.		
L2	1.4	1.52	1.78	
L3		1.60 REF.		
L4	-	-	1.02	
Φ	1.1	-	1.3	
Θ	0°	-	10°	
V	5.21	-	-	

China - Germany - Korea - Singapore - United States http://www.smc-diodes.com - sales@ smc-diodes.com -







DISCLAIMER:

1- The information given herein, including the specifications and dimensions, is subject to change without prior notice to improve product characteristics. Before ordering, purchasers are advised to contact the SMC Diode Solutions sales department for the latest version of the datasheet(s).

2- In cases where extremely high reliability is required (such as use in nuclear power control, aerospace and aviation, traffic equipment, medical equipment, and safety equipment), safety should be ensured by using semiconductor devices that feature assured safety or by means of users' fail-safe precautions or other arrangement.

3- In no event shall SMC Diode Solutions be liable for any damages that may result from an accident or any other cause during operation of the user's units according to the datasheet(s). SMC Diode Solution assumes no responsibility for any intellectual property claims or any other problems that may result from applications of information, products or circuits described in the datasheets.

4- In no event shall SMC Diode Solutions be liable for any failure in a semiconductor device or any secondary damage resulting from use at a value exceeding the absolute maximum rating.

5- No license is granted by the datasheet(s) under any patents or other rights of any third party or SMC Diode Solutions.

6- The datasheet(s) may not be reproduced or duplicated, in any form, in whole or part, without the expressed written permission of SMC Diode Solutions.

7- The products (technologies) described in the datasheet(s) are not to be provided to any party whose purpose in their application will hinder maintenance of international peace and safety nor are they to be applied to that purpose by their direct purchasers or any third party. When exporting these products (technologies), the necessary procedures are to be taken in accordance with related laws and regulations..

• China - Germany - Korea - Singapore - United States •

http://www.smc-diodes.com - sales@ smc-diodes.com -