

Cree Performance XHP50.2 LED Module

Data Sheet

Power of Cree XHP Series in Standard and Custom LED modules

Illumination Accelerated

Design Faster – use standard modules to shorten development time

Superior Performance & Cost – top flux bin LEDs at competitive prices

Thermal Interface Included – pre-installed to simplify

Add Standard Optics – configured for off-the-shelf optics

Primary Applications









Canopy Garage Portable High bay

Superior Performance in Standard & Custom Modules

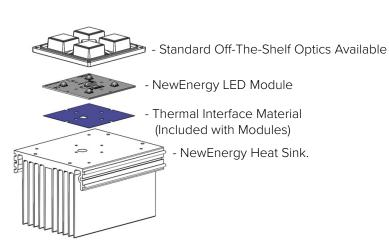
- Market leading L90 & L70 lifetimes, even in high stress conditions
- 70, 80, and 90 CRI LEDs available
- Metal core PCB for optimal thermal management
- Configurable with off the shelf optics, and heat sinks
- Private label or custom designs available

Simplify Your Next Design

The Cree performance modules are an off-the-shelf platform to rapidly move from prototype to finished LED lighting fixture. These versatile building blocks include Cree XHP35, XHP50.2 & XHP70 LEDs in square, linear or rectangle formats. The thermal interface is already installed with easy to use connectors to help simplify the lighting design and get to market faster. These competitively priced modules come in a range of lumen outputs and can achieve both DLC Premium or DLC Standard lumens per watt specifications.

Integrate Further

NewEnergy also offers standard heat sinks and fully assembled IPrated modules.



Last Modified: 03/16/2021

About NewEnergy

NewEnergy accelerates the adoption of LED technology through simple, modular products and custom designs. Through 30 years of experience, state of the art manufacturing, full traceability and advanced quality controls, NewEnergy offers leading solid state lighting components, modules and custom solutions. NewEnergy customers get to market faster, with less resources, at lower costs. Visit New-EnergyLLC.com for more information.



ATTENTION OBSERVE PRECAUTIONS FOR HANDLING **ELECTROSTATIC** SENSITIVE DEVICES

Product Selection Table

Configuration	LED	. Part Number	ССТ	CRI	Binning	Luminous Flux (Im)		Efficacy Nominal	Watts (W)	
Configuration	Layout	Part Number	CCI	CRI	ышшу	Nominal	Max	(lm/W)	Nominal	Max
Square ⁽¹⁾	Single	LSS1-01C22-2780-00	2700K	80	3-Step	900 lm	1664 lm	115	7.8	17.6
Square ⁽¹⁾	Single	LSS1-01C22-3070-00	3000K	70	5-Step	1040 lm	1923 lm	132	7.8	17.6
Square ⁽¹⁾	Single	LSS1-01C22-4070-00	4000K	70	5-Step	1120 lm	2071 lm	143	7.8	17.6
Square ⁽¹⁾	Single	LSS1-01C22-5070-00	5000K	70	5-Step	1120 lm	2071 lm	143	7.8	17.6
Square ⁽¹⁾	Single	LSS1-01C22-5770-00	5700K	70	ANSI	1120 lm	2071 lm	143	7.8	17.6
Linear ⁽¹⁾	1x2	LSH1-02C22-2780-00	2700K	80	3-Step	1800 lm	3328 lm	115	15.6	35.2
Linear ⁽¹⁾	1x2	LSH1-02C22-3070-00	3000K	70	5-Step	2080 lm	3846 lm	132	15.6	35.2
Linear ⁽¹⁾	1x2	LSH1-02C22-4070-00	4000K	70	5-Step	2240 lm	4142 lm	143	15.6	35.2
Linear ⁽¹⁾	1x2	LSH1-02C22-5070-00	5000K	70	5-Step	2240 lm	4142 lm	143	15.6	35.2
Linear ⁽¹⁾	1x2	LSH1-02C22-5770-00	5700K	70	ANSI	2240 lm	4142 lm	143	15.6	35.2
Linear ⁽¹⁾	1x3	LSH1-03C22-2780-00	2700K	80	3-Step	2700 lm	4992 lm	115	23.4	52.8
Linear ⁽¹⁾	1x3	LSH1-03C22-3070-00	3000K	70	5-Step	3120 lm	5769 lm	132	23.4	52.8
Linear ⁽¹⁾	1x3	LSH1-03C22-4070-00	4000K	70	5-Step	3360 lm	6213 lm	143	23.4	52.8
Linear ⁽¹⁾	1x3	LSH1-03C22-5070-00	5000K	70	5-Step	3360 lm	6213 lm	143	23.4	52.8
Linear ⁽¹⁾	1x3	LSH1-03C22-5770-00	5700K	70	ANSI	3360 lm	6213 lm	143	23.4	52.8
Linear ⁽¹⁾	1x4	LSH1-04C22-2780-00	2700K	80	3-Step	3600 lm	6656 lm	115	31.2	70.4
Linear ⁽¹⁾	1x4	LSH1-04C22-3070-00	3000K	70	5-Step	4160 lm	7692 lm	132	31.2	70.4
Linear ⁽¹⁾	1x4	LSH1-04C22-4070-00	4000K	70	5-Step	4480 lm	8284 lm	143	31.2	70.4
Linear ⁽¹⁾	1x4	LSH1-04C22-5070-00	5000K	70	5-Step	4480 lm	8284 lm	143	31.2	70.4
Linear ⁽¹⁾	1×4	LSH1-04C22-5770-00	5700K	70	ANSI	4480 lm	8284 lm	143	31.2	70.4
Square ⁽¹⁾	2x2	LSS1-04C22-2780-00	2700K	80	3-Step	3600 lm	6656 lm	115	31.2	70.4
Square ⁽¹⁾	2x2	LSS1-04C22-3070-00	3000K	70	5-Step	4160 lm	7692 lm	132	31.2	70.4
Square ⁽¹⁾	2x2	LSS1-04C22-4070-00	4000K	70	5-Step	4480 lm	8284 lm	143	31.2	70.4
Square ⁽¹⁾	2x2	LSS1-04C22-5070-00	5000K	70	5-Step	4480 lm	8284 lm	143	31.2	70.4
Square ⁽¹⁾	2x2	LSS1-04C22-5770-00	5700K	70	ANSI	4480 lm	8284 lm	143	31.2	70.4

 $^{^{(1)}}$ Product performance at 700mA Tj = 85°C.

⁽²⁾ Cree XLamp XHP50.2 LED order codes specify only a minimum flux bin and not a maximum. NewEnergy may ship modules in flux bins higher than the minimum specified by the order code without advance notice. Shipments will always adhere to the chromaticity bin restrictions specified by the order code.

Order Code Formatting

Series	- LED Count	LED Code	-	Color Temperature	Color Rendering Index	-	Internal Code
LSH1 - Standard High Power LED PCB Assembly, Linear	01 - 1 LED	C22 - Cree XHP50.2		27 - 2700K	70 - 70 CRI		XX
LSS1 - Standard High Power LED PCB Assembly, Square	02 - 2 LEDs			30 - 3000K	80 - 80 CRI		
	03 - 3 LEDs			40 - 4000K	90 - 90 CRI		
	04 - 4 LEDs			50 - 5000K			
				57 - 5700K			

Electrical Characteristics

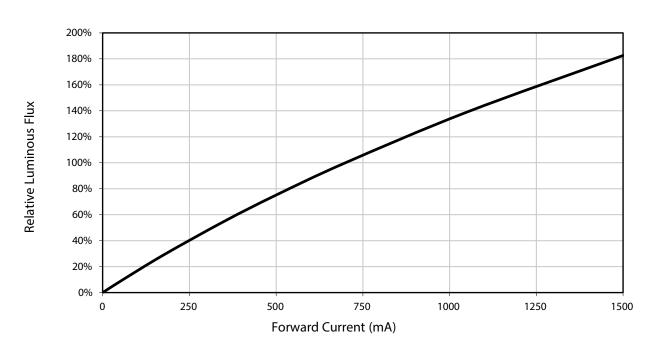
Part Number	Forward \	/oltage (v)	Typical Thermal Resistance -
Fait Number	Typical	Maximum	Juntion to Solder Point (°C/W) RTh J-HS
LSS1-01x	11.2	12.4	1.2
LSH1-02x	22.4	22.4	1.2
LSH1-03x	33.6	33.6	1.2
LSH1-04x	44.8	44.8	1.2
LSS1-04x	44.8	44.8	1.2

Intended for connection to a class 2 power source with a maximum operating voltage of 50 Vdc

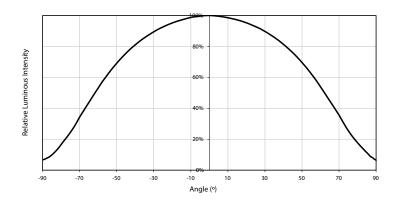
Maximum Ratings

Part Number	DC Current (A)	Tsp Temp (°C)	Power (W)	
LSS1-01x	1.5	105	17.6	
LSH1-02x	1.5	105	35.2	
LSH1-03x	1.5	105	52.8	
LSH1-04x	1.5	105	70.4	
LSS1-04x	1.5	105	70.4	

Relative Flux Vs Board Current (TJ = 85°C)



Spatial Distribution

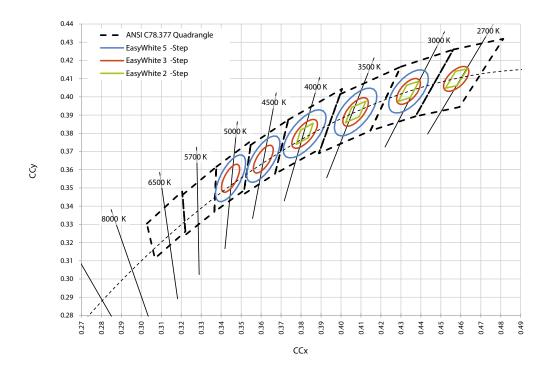


Performance Groups – Chromaticity

Binning	CCT	X	Υ
		0.3207	0.3462
ANICI	F7001/	0.3376	0.3616
ANSI	5700K	0.3366	0.3369
		0.3222	0.3243

Binning	ССТ	Center Point		Major	Axis	Rotation Angle (°)
Dillillig		X	Υ	а	b	Rotation Angle ()
5-Step	5000K	0.3447	0.3553	0.01400	0.00520	65.0
5-Step	4000K	0.3818	0.3797	0.001420	0.00550	61.5
5-Step	3000K	0.4338	0.4030	0.01390	0.00680	53.2
3-Step	2700K	0.4577	0.4099	0.01350	0.00700	48.5

Standard White Chromaticity Regions Plotted On The CIE 1931 Curve



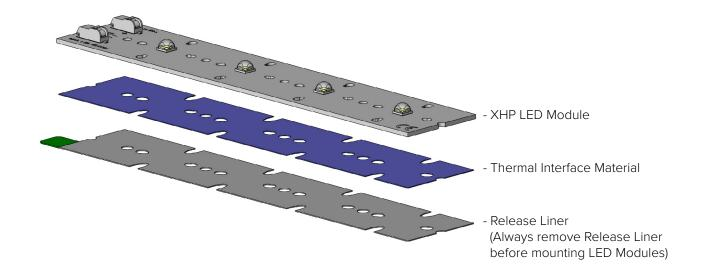
Thermal Interface Properties

Property	Test Method	Value	Unit
Color	-	Blue	-
Thickness	ASTM D374	0.3	mm
Construction	-	Silicone / Ceramic	-
Temperature Range	EN344	-50-200	°C
Breakdown Voltage	ASTM D149	>8.0	Kv/mm
Flame Rating	UL94	V-0	-
Thermal Conductivity	ASTM D5470	3.0	W/m-K

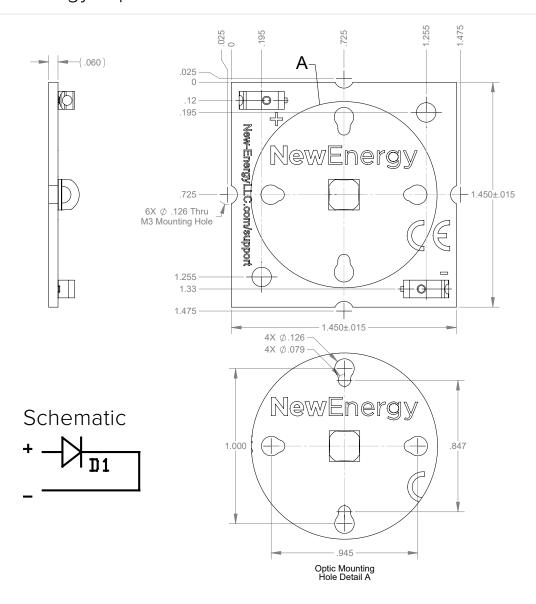
Intended for connection to a class 2 power source with a maximum operating voltage of 50 Vdc Note: Release liner must be removed for proper thermal performance. Do not remove thermal Interface Material.

Board Material Properties

Property	Value	Unit
Solder Mask Color	White	-
Thickness	.062	in
Construction	AL	-
Temperature	130	°C
Flame Rating	V-0	-
Copper Thickness	2	OZ

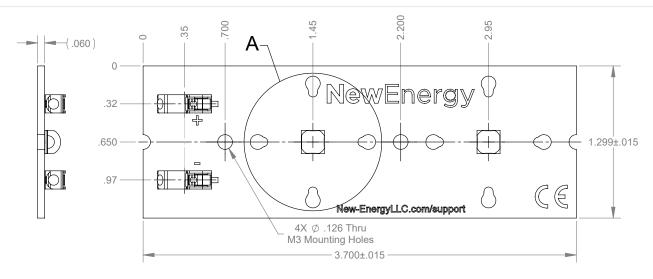


NewEnergy Square 1 LED XHP50.2 Module

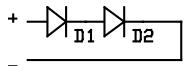


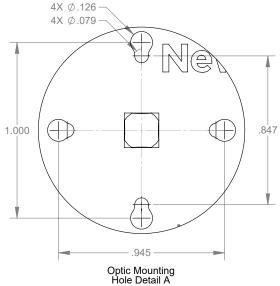
- 1. Single Poke-In Connectors accept 22-26 AWG solid or stranded wire
- 2. Recommended Mounting Hardware: 6x M3-.5 Socket Head Cap Screws

NewEnergy Linear 2 LED XHP50.2 Module



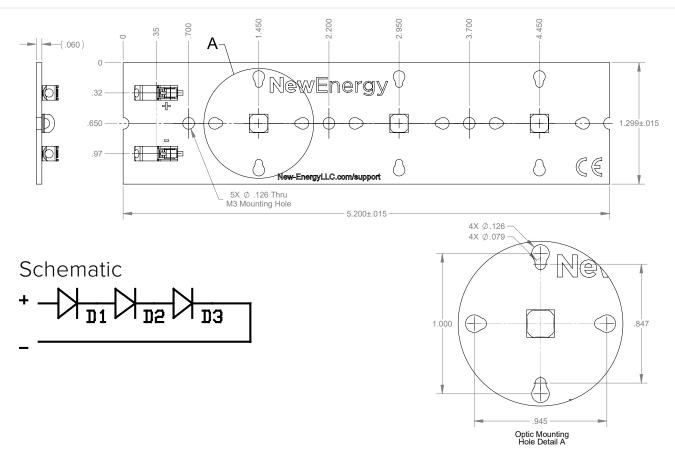
Schematic





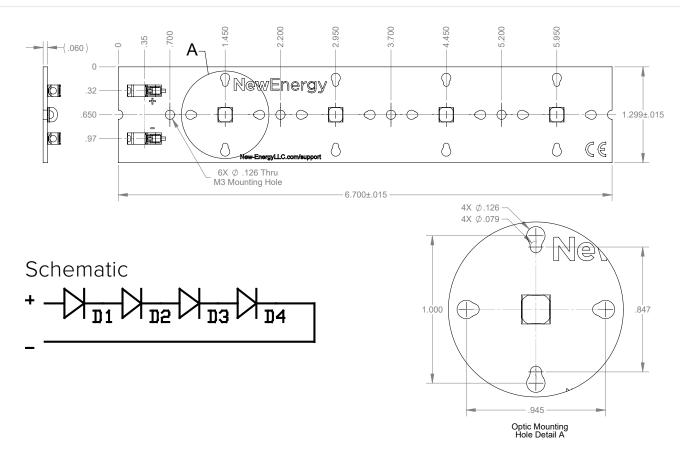
- 1. Single Poke-In Connectors accept 18-24 AWG solid or stranded wire
- 2. Recommended Mounting Hardware: 4x M3-.5 Socket Head Cap Screws

NewEnergy Linear 3 LED XHP50.2 Module



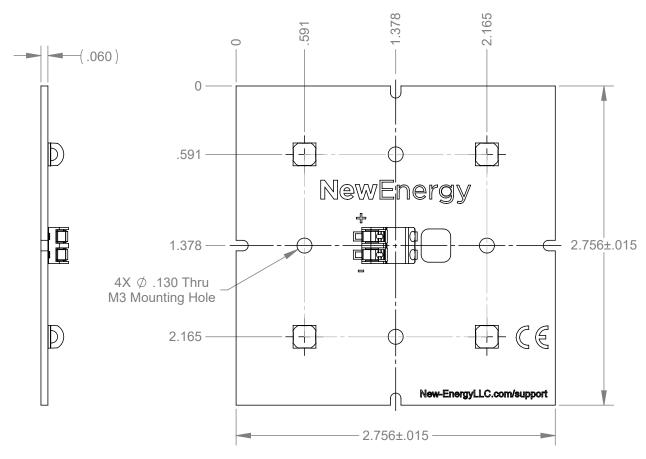
- 1. Single Poke-In Connectors accept 18-24 AWG solid or stranded wire
- 2. Recommended Mounting Hardware: 5x M3-.5 Socket Head Cap Screws

NewEnergy Linear 4 LED XHP50.2 Module

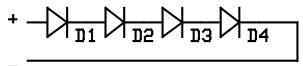


- 1. Single Poke-In Connectors accept 18-24 AWG solid or stranded wire
- 2. Recommended Mounting Hardware: 6x M3-.5 Socket Head Cap Screws

NewEnergy Square 4 LED XHP50.2 Module



Schematic



- 1. Dual Poke-In Connectors accept 18-24 AWG solid or stranded wire
- 2. Recommended Mounting Hardware: 4x M3-.5 Socket Head Cap Screws