SULLINS

.079" [2.00 mm] Contact Centers, Shrouded (Box) Headers, Straight/Right Angle/SMT - SBH Series Mates with SFH21 series (See opposite page)

SPECIFICATIONS

- Centered Polarizing Notch
- Operating Temperature: -40°C to +105°C
- Processing Temperature: 230°C Max. for 60 seconds, (260°C Max. 10 seconds)
- UL Flammability Rating: 94V-0
- Contact Resistance: 20 milli Ohms Max.
- Current Rating: 2 Amps
- Dielectric Withstanding: 500 VAC
- Insulation Resistance: 5000 Megohms

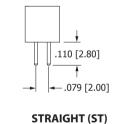
conds, ds)

PART NUMBER OPTIONS

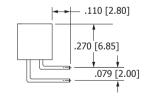
SBH21 - N B P N - D 10-ST-BK **SERIES-**COLOR SBH21 = Box Header, .079" [2.00 mm] Contact Centers by BK = Black.079" [2.00 mm] Row Spacing TERMINATION TYPE **INSULATOR MATERIAL** ST = Straight N = NylonRA = Right Angle SM = Surface Mount CONTACT MATERIAL B = BrassNUMBER OF CONTACT POSITIONS (Pins per Row) **CONTACT FINISH - RoHS Compliant** 03 thru 18, 20, 22, 25, 30, 32, 34 P = Gold Flash Overall NUMBER OF ROWS D = Dual RowCONTACT CENTERS

N = .079" [2.00 mm]

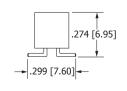
DIMENSIONS For complete drawings, go to www.sullinscorp.com or e-mail techsupport@sullinscorp.com
Dimensions in [] are in millimeters, all others are in inches.



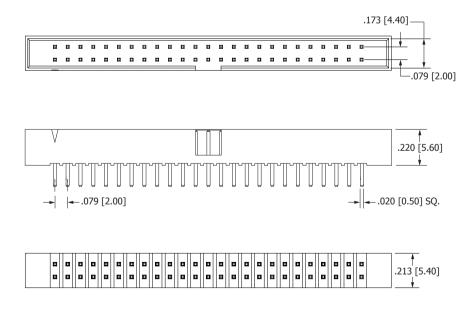
STRAIGHT (ST) Example P/N: SBH21-NBPN-D20-ST-BK







SURFACE MOUNT (SM)
Example P/N: SBH21-NBPN-D20-SM-BK



110