

(Rated voltage 250V)

## Features of JAC series

# Compact and low profile, common mode EMI/EMC filters in 150kHz to 1MHz (1-stage filter)

- Three Phase 500 VAC
  Push down type terminal block
- Selectable leakage current value, Ultra high-attenuation type "224" for EU (Y type with neutral earth system)

## Specifications

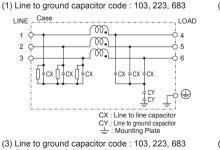
No.	Items	JAC-06-683	JAC-10-683	JAC-20-683	JAC-30-683
1	Rated Voltage[V]	AC Three Phase 500 (voltage range:528 max) 50/60Hz *1 *2			
2	Rated Current[A]	6	10	20	30
3	Test Voltage (Terminal-Mounting Plate)	2,500 VAC (Cutoff Current = 100mA), 1minute at room temperature and humidity *3			
4	Isolation Resistance (Terminal-Mounting Plate)	500 VDC 100M $\Omega$ min at room temperature and humidity *4			
5	Leakage current 250/500V 60Hz	2.5mA/5.0mA max			
6	DC resistance	$100m\Omega$ max	45mΩ max	15mΩ max	$8m\Omega$ max
7	Safety agency approval temperatures	-25 to +85℃ (Refer to Derating Curve)			
8	Operating temperature	-40 to +85°C (Refer to Derating Curve)			
9	Operating humidity	20 to 95%RH (Non condensing)			
10	Storage temperature/humidity	-40 to +85°C/20 to 95%RH (Non condensing)			
11	Vibration	10 to 55Hz, 19.6m/s <sup>2</sup> (2G), 3min. Period, 1hour each X, Y and Z axis			
12	Impact	196.1m/s <sup>2</sup> (20G), 11ms Once each X, Y and Z axis			
13	Safety agency approvals	UL1283, CSA C22.2 No.8 (C-UL) , DIN EN60939 VDE0565 Teil3-1, ENEC			
14	Case size (without projection)	63×44×132 mm (W×H×D) (Option: -D refer to external view)			
		[2.48×1.73×5.20 inches] (W×H×D)			
15	Weight	440g max			

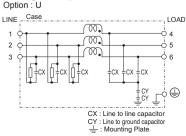
\*1 Capacitor code "224" : Three Phase △-connection 400 (440 max), Y-connection 500 (528 max).

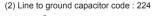
Capacitor code "224" : 2,800VDC (Cutoff Current = 10mA), 1 minute at room temperature and humidity.

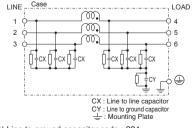
\*4 Capacitor code "224" : Isolation resistance specification is deleted.


#### **Circuit Diagram**

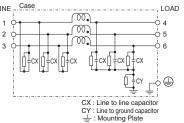






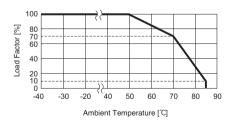






# September 16, 2021

## **Derating Curve**



# JAC series(6-30A) | COSEL

#### **External view**

This product is shipped in the following condition, because it is equipped with push-down terminals.

 $\underbrace{\textcircled{}}_{0}$  The terminal cover is retracted inside the unit.

 $\ensuremath{\widehat{2}}\xspace$  The screws for connecting the terminals are held in the up right position.

